NORTH SYDNEY COUNCIL REPORTS



Report to General Manager

Attachments:

1. Traffic Committee Minutes - 22 November 2019

2. Traffic Committee Reports - 22 November 2019

SUBJECT: Traffic Committee - Minutes 22 November 2019

AUTHOR: Peita Rose, Governance Officer

ENDORSED BY: Duncan Mitchell, Director Engineering and Property Services

EXECUTIVE SUMMARY:

This report presents the recommendations of the last meeting of the Traffic Committee held on 22 November 2019 for Council adoption. The Minutes are attached for information.

The full reports to Traffic Committee can be accessed at:

 $\underline{https://www.northsydney.nsw.gov.au/Council_Meetings/Meetings/Committees/Traffic_Committee/2019/22_November_2019$

FINANCIAL IMPLICATIONS:

Nil.

RECOMMENDATION:

- **1. THAT** Council install 18 metres (3 spaces) of Loading Zone 5am-7am Monday to Saturday on Broughton Street in front of 11-17 Broughton Street, Kirribilli for a trial period of 6 months, under delegation to the Manager Traffic & Transport Operations, once the trial period is complete, any feedback be brought back to the Traffic Committee for review. (4.2.1)
- **2. THAT** all submitters be informed of the decision with regard to the Broughton Street loading zone. (4.2.1)
- **3.THAT** the information regarding Delegated Authority items be received. (4.1)
- **4. THAT** the raising of the existing road level pedestrian crossing over Bannerman Street near to the intersection with Murdoch Street above road level (TDA 19/126) be deferred until after the speed cushion trial has been completed. (4.1)
- **5.THAT** the information concerning parking restrictions on Shirley Road be acknowledged. (4.2.2)
- **6. THAT** a report be submitted to the Committee in 3 months' time to see if there are ongoing concerns and any submissions that come in between now, and the 6 months period be attached to the next report. (4.2.2)
- **7. THAT** the Resident Parking Panel consider allocating visitor parking permits for the use of patients at Tresillian Family Care Centre, in consultation with the Centre. (4.2.2)
- **8. THAT** Council inform the Member for North Shore of the Traffic Committee's recommendation and the outcome of this matter. (4.2.2)

Re: Traffic Committee Minutes – 22 November 2019

- **9. THAT** Council adopt the parking restriction recommendations for Crows Nest Parking Area 19 (East). (4.3)
- **10. THAT** Council notify the residents before installing the parking restriction changes. (4.3)
- **11. THAT** the new parking restrictions be reviewed in three (3) months and again in six (6) months after the date of installation in Crows Nest Parking Area 19. (4.3)
- **12. THAT** Council installs the statutory 10m "No Stopping" restrictions adjacent to the new residential parking zone at the intersections that lack this restriction. (4.3)
- **13. THAT** Council adopt the parking restriction recommendations for Crows Nest, Wollstonecraft and Waverton Parking Area 12. (4.4)
- **14. THAT** Council notify the residents before installing the parking restriction changes in Crows Nest, Wollstonecraft and Waverton Parking Area 12. (4.4)
- **15. THAT** the new parking restrictions be reviewed in three (3) months and again in six (6) months after the date of installation in Crows Nest, Wollstonecraft and Waverton Parking Area 12. (4.4)
- **16. THAT** Council adopt the parking restriction recommendations for Wollstonecraft and Crows Nest Parking Area 13. (4.5)
- **17. THAT** Council notify the residents before installing the parking restriction changes in Wollstonecraft and Crows Nest Parking Area 13. (4.5)
- **18. THAT** the new parking restrictions be reviewed in three (3) months and again in six (6) months after the date of installation in Wollstonecraft and Crows Nest Parking Area 13. (4.5)
- **19. THAT** a Car Share space be allocated in Alexander Lane in the spot closest to the garage at No. 11 Hayberry Street. (4.6)
- **20. THAT** the information concerning the Abandoned Vehicles and Unattended Boat Trailers Processed Report be received. (5.1)
- **21. THAT** the information concerning Gerard Street and Macpherson Street Traffic Control Signals Standing Item be received. (5.2)
- **22. THAT** the information concerning Standing Item Military Road B-Line be received. (5.3)
- **23. THAT** the proposed North Sydney Traffic Committee meeting dates for 2020 be adopted. (5.4)
- **24. THAT** Council authorise the Traffic and Transport Operations Manager to vote on behalf of Council in the event that an urgent traffic issue arises over the holiday break, noting that a delegation email would be sent to the NSW Police, Roads & Maritime Services and the local member, as well as the Mayor to be notified for information and a report on the issue arising would also be referred to the first Traffic Committee meeting of the new year. (5.5)
- **25. THAT** it be noted that a subsequent CTMP for the Warringah Freeway Noise Wall from Brook Lane to St Thomas Rest Park has been received which will be reviewed by Council's Traffic Engineer and that the busy periods for children playing in the park, particularly 3pm-5pm and the importance of safety in playgrounds be taken into consideration when reviewing the CTMP. (6.1)
- **26. THAT** a report be submitted to the Traffic Committee which gives the general statistics of survey results and how Council can significantly increase the response rates in surveys. (7.1)
- **27. THAT** a report be submitted to the Traffic Committee on pedestrian crossings that are at street level, highlight within the report ones that are near schools, sporting fields and other key land uses, and any funding available to upgrade the crossings to raised crossings, and how quickly this can be done. (7.2)

LINK TO COMMUNITY STRATEGIC PLAN

The relationship with the Community Strategic Plan is as follows:

Direction: 5. Our Civic Leadership

Outcome: 5.2 Council is well governed and customer focused

BACKGROUND

In accordance with Council's Code of Meeting Practice:

20.24 The minutes of meetings of each Committee of the Council must be confirmed at a subsequent meeting of the committee.

CONSULTATION REQUIREMENTS

Community engagement is not required.

SUSTAINABILITY STATEMENT

The sustainability implications are of a minor nature and as such did not warrant a detailed assessment.

DETAIL

This report presents the recommendations of the last meeting of the Traffic Committee held on 22 November 2019 for Council adoption. The Minutes are attached for information.

The full reports to Traffic Committee can be accessed at:

 $\underline{https://www.northsydney.nsw.gov.au/Council_Meetings/Meetings/Committees/Traffic_Committee/2019/22_November_2019$

NORTH SYDNEY COUNCIL

REPORT OF 529th TRAFFIC COMMITTEE

SUBJECT: PROCEEDINGS OF COMMITTEE AT MEETING HELD IN THE SUPPER

ROOM AT THE ROS CRICHTON PAVILION, NORTH SYDNEY, ON

FRIDAY, 22 NOVEMBER 2019 AT 10.00AM.

PRESENT

Councillor Keen in the Chair,

Staff: Michaela Kemp, Manager Traffic and Transport Operations

Elisabet Skogback, Team Leader Parking Services

Maria Coyne, Traffic Operations Officer

Iman Mohammadi, Traffic and Transport Engineer

Nathan Wu, Traffic and Transport Engineer

Lindsay Menday, Sustainable Transport Project Co-ordinator

Peita Rose, Governance Officer (Minutes)

Members: Veronique Marchandeau representing Felicity Wilson, Member for

North Shore

Garvin Rutherford, representing Gladys Berejiklian, Member for

Willoughby

Sgt Ryan Edwards, NSW Police

Nina Fard, RMS

Non-Voting

Members: Egwin Herbert, STA

Apologies Duncan Mitchell, Director Engineering and Property Services

Mark Richardson, Manager Ranger and Parking Services

Nigel Turner, Senior Strategic Transport Planner

At the commencement of business (10.00am) Councillors present were: Councillor Keen in the Chair, Councillor Gibson

84. Minutes

The Minutes of the previous meeting held on Friday 18 October 2019, copies of which had been previously circulated, were taken as read and confirmed.

The Motion was moved by Veronique Marchandeau and seconded by Nina Fard.

MATTERS BROUGHT FORWARD

84. (4.2.1) Broughton Street, Kirribilli

Report of Manager Traffic and Transport Operations, Michaela Kemp Attached is a list of recommendations made for changes in the parking restrictions.

Recommending:

- **1. THAT** Council install 18 metres (3 spaces) of Loading Zone 6am-8am Monday to Saturday on Broughton Street in front of 11-17 Broughton Street, Kirribilli for a trial period of 6 months, under delegation to the Manager Traffic & Transport Operations.
- **2. THAT** all submitters be informed of the decision with regard to the Broughton Street loading zone.

Mr Angus Stapleton addressed the Committee.

A Motion was moved by the Veronique Marchandeau and seconded by Nina Fard,

- **1. THAT** Council install 18 metres (3 spaces) of Loading Zone 5am-7am Monday to Saturday on Broughton Street in front of 11-17 Broughton Street, Kirribilli for a trial period of 6 months, under delegation to the Manager Traffic & Transport Operations, once the trial period is complete, any feedback be brought back to the Traffic Committee for review.
- **2. THAT** all submitters be informed of the decision with regard to the Broughton Street loading zone.

Voting was unanimous.

Resolved to Recommend:

- **1. THAT** Council install 18 metres (3 spaces) of Loading Zone 5am-7am Monday to Saturday on Broughton Street in front of 11-17 Broughton Street, Kirribilli for a trial period of 6 months, under delegation to the Manager Traffic & Transport Operations, once the trial period is complete, any feedback be brought back to the Traffic Committee for review.
- **2. THAT** all submitters be informed of the decision with regard to the Broughton Street loading zone.

Councillor Gibson arrived and assumed the Chair at 10.15am.

Sgt Ryan Edwards arrived at 10.18am.

ITEMS FOR CONSIDERATION

85. (4.1) Delegated Authority

Report of Manager Traffic and Transport Operations, Michaela Kemp Attached is a list of projects given approval under delegated authority to the Traffic & Transport Operations Manager. Approval was given subject to concurrence of Roads and Maritime Services, the NSW Police and the local State Members.

Recommending:

- **1. THAT** the information regarding Delegated Authority items be received.
- **2. THAT** Council raise the existing road level pedestrian crossing over Bannerman Street near to the intersection with Murdoch Street above road level as shown on the attached drawing 2633.8M.

A Motion was moved by Councillor Keen and seconded by Veronique Marchandeau,

- **1. THAT** the information regarding Delegated Authority items be received.
- **2. THAT** the raising of the existing road level pedestrian crossing over Bannerman Street near to the intersection with Murdoch Street above road level (TDA 19/126) be deferred until after the speed cushion trial has been completed.

Voting was unanimous.

Resolved to Recommend:

- **1.THAT** the information regarding Delegated Authority items be received.
- **2. THAT** the raising of the existing road level pedestrian crossing over Bannerman Street near to the intersection with Murdoch Street above road level (TDA 19/126) be deferred until after the speed cushion trial has been completed.

86. (4.2.2) Shirley Road, Wollstonecraft

Report of Manager Traffic and Transport Operations, Michaela Kemp Attached is a list of recommendations made for changes in the parking restrictions. **Recommending:**

1. THAT the information concerning parking restrictions on Shirley Road be received.

A Motion was moved by Veronique Marchandeau and seconded by Councillor Gibson,

- **1. THAT** the information concerning parking restrictions on Shirley Road be acknowledged.
- **2. THAT** a report be submitted to the Committee in 3 months' time to see if there are ongoing concerns and any submissions that come in between now, and the 6 months period be attached to the next report.
- **3. THAT** the Resident Parking Panel consider allocating visitor parking permits for the use of patients at Tresillian Family Care Centre, in consultation with the Centre.
- **4. THAT** Council inform the Member for North Shore of the Traffic Committee's recommendation and the outcome of this matter.

Voting was unanimous.

Resolved to Recommend:

- **1.THAT** the information concerning parking restrictions on Shirley Road be acknowledged.
- **2. THAT** a report be submitted to the Committee in 3 months' time to see if there are ongoing concerns and any submissions that come in between now, and the 6 months period be attached to the next report.
- **3. THAT** the Resident Parking Panel consider allocating visitor parking permits for the use of patients at Tresillian Family Care Centre, in consultation with the Centre.
- **4. THAT** Council inform the Member for North Shore of the Traffic Committee's recommendation and the outcome of this matter.

87. (4.3) Crows Nest – Parking Area 19 (East) – Parking Restrictions Survey Results

Report of Traffic & Transport Engineer, Iman Mohammadi

A parking survey for parts of Crows Nest Parking Area 19 extending from the east side of Alexander Street to the west side of Miller Street was sent out on 5 September 2019 to approximately 3,010 residents and businesses and to Holtermann Precinct. Residents were given until 6 October 2019 to respond. A total of 271 responses were

received. This represents a response rate of 9.0%, which is close to the average response rate of 10 to 12%.

The responses received from the residents for the Crows Nest Parking Area 19 survey are summarised in the report. Recommended changes to the parking restrictions in the Crows Nest Parking Area 19 are also detailed in the report.

Recommending:

- **1. THAT** Council adopt the attached parking restriction recommendations for Crows Nest Parking Area 19 (East).
- **2. THAT** Council notify the residents before installing the parking restriction changes.
- **3. THAT** the new parking restrictions be reviewed six (6) months after the date of installation in Crows Nest Parking Area 19.
- **4. THAT** Council installs the statutory 10m "No Stopping" restrictions adjacent to the new residential parking zone at the intersections that lack this restriction.

A Motion was moved by the Garvin Rutherford and seconded by Councillor Gibson,

- **1. THAT** Council adopt the attached parking restriction recommendations for Crows Nest Parking Area 19 (East).
- **2. THAT** Council notify the residents before installing the parking restriction changes.
- **3. THAT** the new parking restrictions be reviewed in three (3) months and again in six (6) months after the date of installation in Crows Nest Parking Area 19.
- **4. THAT** Council installs the statutory 10m "No Stopping" restrictions adjacent to the new residential parking zone at the intersections that lack this restriction.

Voting was unanimous.

Resolved to Recommend:

- **1. THAT** Council adopt the attached parking restriction recommendations for Crows Nest Parking Area 19 (East).
- **2. THAT** Council notify the residents before installing the parking restriction changes.
- **3. THAT** the new parking restrictions be reviewed in three (3) months and again in six (6) months after the date of installation in Crows Nest Parking Area 19.
- **4. THAT** Council installs the statutory 10m "No Stopping" restrictions adjacent to the new residential parking zone at the intersections that lack this restriction.

88. (4.4) Crows Nest, Wollstonecraft and Waverton – Parking Area 12 – Parking Restrictions Survey Results

Report of Parking Meter Manager, Leonie Wishart

A parking survey for Crows Nest, Wollstonecraft and Waverton Parking Area 12 was sent out on 22 August 2019 to 2,702 residents, businesses and to Edward, Wollstonecraft and Waverton Precincts. Residents were given until 22 September 2019 to respond. A total of 233 responses were received. This represents a response rate of 8.6%, which is slightly below the average response rate of 10 to 12%.

The answers received from the residents for the Parking Area 12 survey are summarised in the report. Recommended changes to the parking restrictions in the Parking Area 12 are also detailed in the report.

Recommending:

- **1. THAT** Council adopt the attached parking restriction recommendations for Crows Nest, Wollstonecraft and Waverton Parking Area 12.
- **2. THAT** Council notify the residents before installing the parking restriction changes in Crows Nest, Wollstonecraft and Waverton Parking Area 12.
- **3. THAT** the new parking restrictions be reviewed six (6) months after the date of installation in Crows Nest, Wollstonecraft and Waverton Parking Area 12.

A Motion was moved by Garvin Rutherford and seconded by Councillor Gibson,

- **1. THAT** Council adopt the attached parking restriction recommendations for Crows Nest, Wollstonecraft and Waverton Parking Area 12.
- **2. THAT** Council notify the residents before installing the parking restriction changes in Crows Nest, Wollstonecraft and Waverton Parking Area 12.
- **3. THAT** the new parking restrictions be reviewed in three (3) months and again in six (6) months after the date of installation in Crows Nest, Wollstonecraft and Waverton Parking Area 12.

Voting was unanimous.

Resolved to Recommend:

- **1. THAT** Council adopt the attached parking restriction recommendations for Crows Nest, Wollstonecraft and Waverton Parking Area 12.
- **2. THAT** Council notify the residents before installing the parking restriction changes in Crows Nest, Wollstonecraft and Waverton Parking Area 12.
- **3. THAT** the new parking restrictions be reviewed in three (3) months and again in six (6) months after the date of installation in Crows Nest, Wollstonecraft and Waverton Parking Area 12.

89. (4.5) Wollstonecraft and Crows Nest – Parking Area 13 – Parking Restrictions Survey Results

Report of Parking Meter Manager, Leonie Wishart

A parking survey for Wollstonecraft and Crows Nest Parking Area 13 was sent out on 22 August 2019 to 1,016 residents, businesses and to Edward, Wollstonecraft and Waverton Precincts. Residents were given until 22 September 2019 to respond. A total of 110 responses were received. This represents a response rate of 10.8%, which is within the average response rate of 10 to 12%.

The answers received from the residents for the Parking Area 13 survey are summarised in the report. Recommended changes to the parking restrictions in the Parking Area 13 are also detailed in the report.

Recommending:

- **1. THAT** Council adopt the attached parking restriction recommendations for Wollstonecraft and Crows Nest Parking Area 13.
- **2. THAT** Council notify the residents before installing the parking restriction changes in Wollstonecraft and Crows Nest Parking Area 13.
- **3. THAT** the new parking restrictions be reviewed in three (3) months and again in six (6) months after the date of installation in Wollstonecraft and Crows Nest Parking Area 13.

A Motion was moved by the Garvin Rutherford and seconded by Councillor Gibson,

- **1. THAT** Council adopt the attached parking restriction recommendations for Wollstonecraft and Crows Nest Parking Area 13.
- **2. THAT** Council notify the residents before installing the parking restriction changes in Wollstonecraft and Crows Nest Parking Area 13.
- **3. THAT** the new parking restrictions be reviewed in three (3) months and again in six (6) months after the date of installation in Wollstonecraft and Crows Nest Parking Area 13.

Voting was unanimous.

Resolved to Recommend:

- **1. THAT** Council adopt the attached parking restriction recommendations for Wollstonecraft and Crows Nest Parking Area 13.
- **2. THAT** Council notify the residents before installing the parking restriction changes in Wollstonecraft and Crows Nest Parking Area 13.
- **3. THAT** the new parking restrictions be reviewed in three (3) months and again in six (6) months after the date of installation in Wollstonecraft and Crows Nest Parking Area 13.

90. (4.6) New Car Share Application – Consultation Outcomes, October 2019

Report of Sustainable Transport Project Coordinator, Lindsay Menday

The North Sydney Community Strategic Plan 2018-2028 ('CSP') sets a vision that "car ownership will decrease as more people take up car share options" and targets an increase in the level of car share membership in the LGA. The expanded provision of on-road car share spaces in appropriate locations is required to achieve the commitments set out in the CSP.

Council has developed a *Car Share Policy* which ensures that expanding the car share network is carried out in a manner that is consistent with community visions and promotes equitable access to parking resources.

This report provides details relating to a proposed new car share space.

Recommending:

- **1. THAT** a Car Share space be installed on the north side of Hayberry Street (first space to the east of intersection with Alexander Lane).
- **2. THAT** a Car Share space not be installed in Alexander Lane between Hayberry Street and Emmett Lane.

A Motion was moved by Veronique Marchandeau and seconded by Sgt Ryan Edwards,

1.THAT a Car Share space be allocated in Alexander Lane in the spot closest to the garage at No. 11 Hayberry Street.

Voting was unanimous.

Resolved to Recommend:

1. THAT a Car Share space be allocated in Alexander Lane in the spot closest to the garage at No. 11 Hayberry Street.

INFORMAL ITEMS FOR CONSIDERATION

69. (5.1) Abandoned Vehicles and Unattended Boat Trailers Processed Report

Report of Manager Ranger and Parking Services, Mark Richardson

Report of Abandoned Vehicles and Unattended Boat Trailers processed during the reporting period of 28 September 2019 to 1 November 2019.

Year to date (2019) Council had investigated 350 reports of abandoned vehicles.

Year to date (2019) Council processed 79 reports of unattended boat trailers.

Recommending:

1. THAT the information concerning the Abandoned Vehicles and Unattended Boat Trailers Processed Report be received.

The Motion was moved by Veronique Marchandeau and seconded by Councillor Keen.

Voting was unanimous.

Resolved to Recommend:

1. THAT the information concerning the Abandoned Vehicles and Unattended Boat Trailers Processed Report be received.

70. (5.2) Standing Item, Gerard Street and Macpherson Street, Cremorne - Traffic Control Signals (TCS)

Report of Sustainable Transport Projects Coordinator, Lindsay Menday

At its meeting of 25 February 2019, Council resolved to adopt the following recommendation of the North Sydney Traffic Committee:

1. THAT pedestrian signals on Gerard Street at Macpherson Street be expedited as a high priority project and funding be brought forward to progress the project to construction.

At the Traffic Committee meeting on 22 March 2019 it was recommended:

1. THAT Gerard Street/ Macpherson Street traffic signals be included as a standing item on future Traffic Committee agendas.

The table below provides an update on the status of the project and will be updated at each milestone for the project.

| Date | Project status |
|----------------|---|
| April 2019 | Consultant brief and request for quotation completed. Quotation assessment and engagement of a contractor is scheduled for early May 2019. |
| May 2019 | Site survey completed. Consultant quotations to undertake design have been received and are being assessed. |
| June 2019 | Consultant has commenced concept design and traffic assessment. The drafts are scheduled for completion in early August 2019. |
| August 2019 | Draft concept design and traffic assessment report completed. Consultation with RMS proposed for September 2019. |
| September 2019 | Draft concept design and traffic assessment report submitted to RMS for comment |
| October 2019 | RMS provided feedback concerning the pedestrian volumes at the existing crossing being below the RMS numerical warrants for a signalised crossing |
| November 2019 | Council Traffic officers are arranging for more extensive pedestrian and vehicle counts to be conducted to support the proposal |

Recommending:

1. THAT the information concerning Gerard Street and Macpherson Street Traffic Control Signals Standing Item be received.

The Motion was moved by Garvin Rutherford and seconded by Sgt Ryan Edwards.

Voting was unanimous.

Resolved to Recommend:

1. THAT the information concerning Gerard Street and Macpherson Street Traffic Control Signals Standing Item be received.

71. (5.3) Standing Item - Military Road B-Line

Report of Traffic & Transport Operations Manager, Michaela Kemp

At the Traffic Committee meeting on 3 May 2019, it was agreed to add a standing item for each future Traffic Committee agenda with regard to B-Line, including matters concerning off-set parking arrangements due to parking losses along Military Road, and general traffic and parking matters that arise.

The table overleaf outlines the status of current traffic and parking matters relating to B-Line.

Recommending:

1. THAT the information concerning Standing Item - Military Road B-Line be received.

The Motion was moved by Councillor Keen and seconded by Veronique Marchandeau.

Voting was unanimous.

Resolved to Recommend:

1. THAT the information concerning Standing Item - Military Road B-Line be received.

72. (5.4) Traffic Committee Meeting Dates for 2020

Report of Traffic Operations Officer, Maria Coyne

The meetings of North Sydney Traffic Committee (NSTC) for 2020 are proposed to commence on 7 February 2020, and then to be held every sixth Friday after that. The scheduled NSTC meeting dates including the Agenda closing dates are shown on the table below. All Traffic Committee minutes/recommendations have to be approved by Council. At the time of writing this report the Council meeting dates for 2020 had not been set therefore the minutes/recommendation will be reported to the first available Council meeting after the Traffic Committee minutes have been finalised.

The Traffic Committee meetings will be held in the Supper Room in the Council Chambers at 10.00am.

| NORTH SYDNEY TRAI | FFIC COMMITTEE 2020 |
|--------------------------|---------------------------|
| Traffic Committee Agenda | Traffic Committee Meeting |
| Closing Date | Dates |
| 13 January 2020 | 7 February 2020 |
| 24 February 2020 | 20 March 2020 |
| 6 April 2020 | 1 May 2020 |
| 18 May 2020 | 12 June 2020 |
| 29 June 2020 | 24 July 2020 |
| 10 August 2020 | 4 September 2020 |
| 21 September 2020 | 16 October 2020 |
| 2 November 2020 | 27 November 2020 |

Recommending:

1. THAT the proposed North Sydney Traffic Committee meeting dates for 2020 be adopted.

The Motion was moved by the Veronique Marchandeau and seconded by Councillor Keen.

Voting was unanimous.

Resolved to Recommend:

1. THAT the proposed North Sydney Traffic Committee meeting dates for 2020 be adopted.

73. (5.5) Interim Traffic Committee Arrangements Over the Seasonal Break

Report of Traffic Operations Officer, Maria Coyne

The last Traffic Committee meeting for 2019 is 22 November 2019 and the next meeting is not until 7 February 2020. In the event that an urgent traffic issue should arise over the holiday break, it is recommended that the Traffic and Transport Operations Manager be authorised to vote on behalf of Council and a delegation email be sent to the NSW Police, Roads & Maritime Services and the local State Member for their approval. Any matters considered during this period will be included in a report to the first Traffic Committee meeting of 2020.

Recommending:

1. THAT Council authorise the Traffic and Transport Operations Manager to vote on behalf of Council in the event that an urgent traffic issue arises over the holiday break, noting that a delegation email would be sent to the NSW Police, Roads & Maritime Services and the local State Member for approval and a report on the issue arising would also be referred to the first Traffic Committee meeting of the new year.

A Motion was moved by the Councillor Gibson and seconded by Councillor Keen.

1. THAT Council authorise the Traffic and Transport Operations Manager to vote on behalf of Council in the event that an urgent traffic issue arises over the holiday break, noting that a delegation email would be sent to the NSW Police, Roads & Maritime Services and the local member, as well as the Mayor to be notified for information and a report on the issue arising would also be referred to the first Traffic Committee meeting of the new year.

Voting was unanimous.

Resolved to Recommend:

1. THAT Council authorise the Traffic and Transport Operations Manager to vote on behalf of Council in the event that an urgent traffic issue arises over the holiday break, noting that a delegation email would be sent to the NSW Police, Roads & Maritime Services and the local member, as well as the Mayor to be notified for information and a report on the issue arising would also be referred to the first Traffic Committee meeting of the new year.

LOCAL DEVELOPMENT ADVISORY COMMITTEE ITEMS FOR CONSIDERATION

74. (6.1) Warringah Freeway Noise Wall – Brook Lane to St Thomas Rest Park - Construction Traffic Management Plan

Report of Manager Traffic & Transport Operations, Michaela Kemp

This report is in relation to the outcome of the resolution of Council dated 26 August 2019 and 28 October 2019 whereby the Roads and Maritime Services (RMS) submitted a proposal to Council outlining its intention to construct a noise wall adjacent to the Warringah Freeway extending from Brook Lane to St Thomas Rest Park which is approximately 197 meters in length.

To undertake the construction of the noise wall the RMS is required to enter into both a nonexclusive licence for the 'Vehicular Access route' through the park and an exclusive lease for the 'construction' of the wall.

Council has received a Construction Traffic Management Plan prepared by Celtic Civil Pty Ltd dated 9/10/19 for construction of the Warringah Freeway Noise Wall from Brook Lane to St Thomas Rest Park.

At the Council meeting on 28 October 2019 it was resolved (in-part):

5. THAT the Traffic Management Plan for the Brook Lane to St Thomas Rest Park - Noise Wall Construction be referred to Council's Traffic Engineers for review and that the Traffic Management Plan be tabled at the next available meeting of the North Sydney Traffic Committee for information.

Recommending:

1. THAT subject to no objection from the Traffic Committee members, the traffic aspects of the Construction Traffic Management Plan prepared by Celtic Civil Pty Ltd, dated 9/10/19 for Warringah Freeway Noise Wall from Brook Lane to St Thomas Rest Park, is approved under delegated authority of Council's Traffic Engineer subject to the conditions outlined in the report.

Council's Manager Traffic & Transport Operations advised the Committee that a new Construction Traffic Management Plan was submitted to Council on 18/11/19 which supersedes the CTMP in the Traffic Committee report and requires review by Council's Traffic Engineer.

A Motion was moved by Garvin Rutherford and seconded by Sgt Ryan Edwards.

1. THAT it be noted that a subsequent CTMP for the Warringah Freeway Noise Wall from Brook Lane to St Thomas Rest Park has been received which will be reviewed by Council's Traffic Engineer and that the busy periods for children playing in the park, particularly 3pm-5pm and the importance of safety in playgrounds be taken into consideration when reviewing the CTMP.

Voting was unanimous.

Resolved to Recommend:

1. THAT it be noted that a subsequent CTMP for the Warringah Freeway Noise Wall from Brook Lane to St Thomas Rest Park has been received which will be reviewed by Council's Traffic Engineer and that the busy periods for children playing in the park, particularly 3pm-5pm and the importance of safety in playgrounds be taken into consideration when reviewing the CTMP.

GENERAL BUSINESS

75. 7.1 Low rate of responses to our surveys – Bannerman Street

The Mayor stated that the response rates to Council's parking surveys appear to be low and Council should consider alternate methods to reach the target audience. Suggestions included targeting schools, child care centres, social media and using email for ratepayers who receive their rates via email.

A Motion was moved by Councillor Gibson and seconded by Garvin Rutherford,

1. THAT a report be submitted to the Traffic Committee which gives the general statistics of survey results and how Council can significantly increase the response rates in surveys.

Voting was unanimous.

Resolved to Recommend:

1. THAT a report be submitted to the Traffic Committee which gives the general statistics of survey results and how Council can significantly increase the response rates in surveys.

76. 7.2 Pedestrian Crossings

Councillor Keen stated that the Anderson Park crossing at the bottom of Clarke Road is very dangerous as well as the crossing at Ben Boyd Road. There needs to be a review of all crossings that are at street level and not raised crossings.

A Motion was moved by Councillor Keen and seconded by Councillor Gibson,

1. THAT a report be submitted to the Traffic Committee on pedestrian crossings that are at street level, highlight within the report ones that are near schools, sporting fields and other key land uses, and any funding available to upgrade the crossings to raised crossings, and how quickly this can be done.

Voting was unanimous.

Resolved to Recommend:

1. THAT a report be submitted to the Traffic Committee on pedestrian crossings that are at street level, highlight within the report ones that are near schools, sporting fields and other key land uses, and any funding available to upgrade the crossings to raised crossings, and how quickly this can be done.

77. Bent Street - Signage and Restricted parking

Councillor Gibson stated that she had complaints from residents about lack of resident parking spaces in Bent Street. It was stated that there needs to be an urgent review of parking, and that restricted parking in the Bent Street needs to be looked at. Council's Manager Traffic and Transport Operations will conduct a survey and a report back to the Traffic Committee with results.

| CHAIRPERSON | GENERAL MANAGER |
|-------------|-----------------|

Item 4.1 - Traffic - 22/11/19

NORTH SYDNEY COUNCIL



Attach: 1. List of Items

To the General Manager

SUBJECT: (4.1) Delegated Authority

AUTHOR: Report of Manager Traffic and Transport Operations, Michaela Kemp

DESCRIPTION/SUBJECT MATTER:

Attached is a list of projects given approval under delegated authority to the Traffic & Transport Operations Manager. Approval was given subject to concurrence of Roads and Maritime Services, the NSW Police and the local State Members.

RECOMMENDATION:

1. THAT the information regarding Delegated Authority items be received.

APPROVAL FOR PROJECTS UNDER DELEGATED AUTHORITY TO THE TRAFFIC & TRANSPORT OPERATIONS MANAGER 529th TRAFFIC COMMITTEE - 22 NOVEMBER 2019

| No. | Street | Location | Precinct, Ward, Electorate | Issue | Recommendation | Appr | Date | ECM | Comments |
|----------|--|---|---|---------------------------|--|------|----------|---------|----------|
| Resident | Parking | 1 | · | ! | | | | | |
| Nil | | | | | | | | | |
| Tempora | ry Road Closure | s | • | • | | | | | |
| 19-128 | Burton Street, Milsons Point | Next to Bradfield Park. Between Alfred Street South and Harbour Bridge | Lavender Bay, Wollstone craft, North Shore Electorate | Temporary Road Closure | 1. THAT no objections be raised to the temporary closure of Burton street, Milsons Point on Wednesday 16 October 2019 from 6am to 10am for Council's Ride to Work Breakfast Event. | Yes | 10/10/19 | 7907137 | |
| 19-132 | Various - Crows Nest Festival 2019 | Various | Holterman n, Tunks North Shore Electorate | Temporary Road Closure | THAT Council raise no objection to the following road closures on Sunday 20 October 2019 between 12.00am (midnight) and 11.00pm for the annual Crows Nest Festival, as per the submitted Traffic Management Plan, subject to access arrangement to the new Woolworths car park be provided and NSW Police approval and RMS approval: Willoughby Rd closed at Chandos St Atchison St closed between Hume Ln & Ingram Ln Albany St closed between Hume Ln & Zig Zag Ln & soft closure at Alexander St Holtermann Rd closed at intersection with Zig Zag Ln Burlington St closed at Willoughby Lane Willoughby Ln, Zig Zag Ln closed at intersection Dean Ln Willoughby Rd closed at Falcon St | Yes | 17/10/19 | 7922391 | |

| No. | Street | Location | Precinct, Ward, Electorate | Issue | Recommendation | Appr | Date | ECM | Comments |
|--------|-------------------------------------|--|---|---------------------------|---|------|----------|---------|----------|
| | | | | | Intersection Clarke St closed at Hume St Hume Ln closed at intersection with Clarke St on both sides Chapel Ln & Willoughby Lane closed between Holtermann St & Albany St Willoughby Lane closed between Atchison St & Albany St | | | | |
| 19-137 | Bay View Street, Lavender Bay | 3 Bay View Street. Between King George Street and East Crescent | Lavender Bay, Wollstone craft, North Shore Electorate | Temporary Road Closure | 1. THAT Council raise no objection to the closure of Bay View St, between King George St and East Cres St for 13 December 2019 from 7am-5pm for the purposes of removing tower crane as per the submitted application and subject to Council's standard road closure conditions. Approval is subject to managed access to all affected properties and the applicant notifying all affected residents/tenants as per Council's standard conditions of approval. 2. THAT should Council receive an application for an alternative date to carry out these works due to inclement weather or operational delays, that application be approved, subject to Police Permit approval. | Yes | 30/10/19 | 7921058 | |
| 19-140 | Berry Street, North Sydney | 88 Walker Street. Between Walker Street and Miller Street | CBD, Wollstone craft, North Shore Electorate | Temporary Road Closure | 1. THAT Council raise no objection to the temporary road closure of Berry St, North Sydney between Walker St and Miller St on 16 November 2019 from 6am-7pm for the purpose of erecting mobile crane, as per the submitted application and council's standard road closure conditions. Approval is subject to managed access to all affected properties and the applicant notifying all affected | Yes | 28/10/19 | 7928287 | |

| No. | Street | Location | Precinct, Ward, Electorate | Issue | Recommendation | Appr | Date | ECM | Comments |
|-----------|-----------------------------------|----------------------------------|---|-------------------------|--|------|----------|---------|----------|
| | | | | | residents/tenants as per Council's standard conditions of approval. 2. THAT should Council receive an application for an alternative date to carry out these works due to inclement weather or operational delays, that application be approved, subject to Police Permit approval. | | | | |
| Special U | se Zones | l | 1 | | | | | | |
| 19-130 | Grosvenor Lane, Neutral Bay | Grosvenor Lane Shared Zone | Parks Tunks, Willoughb y Electorate | No Trucks allowed signs | 1. THAT Council installs NO TRUCKS signs at the entrance to the proposed Shared Zone in Grosvenor Lane Neutral Bay between Ben Boyd Road and Young Street. | Yes | 14/10/19 | 7909682 | |
| 19-139 | Clifton Street, Waverton | 22 Clifton Street | Union, Wollstone craft, North Shore Electorate | Works Zone | 1. THAT 5.4 metres of 2 P 8.30am-6.00pm Mon-Fri be changed to 5.4 metres "Works Zone 7.00am-5.00pm Mon-Fri, 8.00am00pm Sat" as shown on the attached plan, subject to the attached conditions and for an initial period of 6 weeks. | Yes | 30/10/19 | 7889487 | |
| Warning | Signs | 1 | -1 | | | | 1 | | |
| 19-129 | Gerard Lane, Cremorne | Gerard Lane bend | Brightmor e, Tunks, Willoughb y Electorate | Turn Left sign | 1. THAT Council installs a TURN LEFT warning sign on the 90-degree bend in Gerard Lane, Cremorne. | Yes | 10/10/19 | 7902509 | |
| Regulator | ry Signs | | | | | | | | |
| Nil | | | | | | | | | |

| No. | Street | Location | Precinct, Ward, Electorate | Issue | Recommendation | Appr | Date | ECM | Comments |
|-----------|-------------------------------------|--------------------------|---|--------------------------|---|------|----------|---------|---|
| Signs Acı | ross Driveways | | | | | | | | |
| 19-138 | Webb Street, McMahons Point | 8 Webb Street | Union, Wollstone craft, North Shore Electorate | Driveway Line Marking | 1. THAT Council install a driveway line marking on the southern side of the driveway to no. 8 Webb St, McMahons Point, 1 metre from the edge of the driveway | Yes | 30/10/19 | 7923033 | |
| Traffic B | ollards | | | | | | | | |
| Nil | | | | | | | | | |
| Construc | tion Managemen | t Plan | | | | | | | |
| 19-127 | The Boulevarde, Cammeray | 1 The Boulevarde | Bay, Tunks, Willoughb y Electorate | CTMP | 1. THAT the traffic aspects of the revised Construction Traffic Management Plan dated 18 September 2019 prepared by Sydney Traffic Control for approved development (Development Consent 420/18) at 1 The Boulevard, Cammeray be approved subject to the conditions of approval. | | 14/10/19 | 7901954 | RMS approved with additional conditions |
| 19-131 | Harriette Street, Neutral Bay | 7-9A Harriette Street | Hayes, Victoria, North Shore Electorate | CTMP | 1. THAT Council approve the traffic aspects of the Construction Traffic Management Plan dated 11 September 2019 prepared by Traffix for, and limited only to, the demolition and bulk excavation stages of the approved development (378/18) at 7-9a Harriette Street, Neutral Bay subject to the conditions of approval. | Yes | 29/10/19 | 7901366 | RMS approved with additional conditions |

| No. | Street | Location | Precinct, Ward, Electorate | Issue | Recommendation | Appr | Date | ECM | Comments |
|--------|---|-------------------------------|---|-------|--|------|----------|---------|---|
| 19-134 | Pacific Highway, St Leonards | 563-565 Pacific Highway | Holterman n, Tunks, North Shore Electorate | CTMP | THAT the traffic aspects of the Construction Traffic Management Plan prepared by "Varga Traffic Planning Pty Ltd Consultants" Rev 4, dated 4 October 2019 for Development Application 296/13 at 563-565 Pacific Highway, St Leonards be approved subject to the conditions of approval. THAT the Work Zones as described in this CTMP are approved pending lodgement of a Work zone application and payment of all applicable fees. The work zone hours must reflect the DA approved hours. | Yes | 22/10/19 | 7915682 | RMS approved with additional conditions |
| 19-135 | Arthur Street and Little Walker Street, North Sydney | 100 Arthur Street | CBD, Wollstone craft, North Shore Electorate | CTMP | 1. THAT the traffic aspects of the Construction Traffic Management Plan prepared by "INCO Traffic Management P/L" Rev 3, dated 23 September 2019 for Development Application 89/19 at 100 Arthur St, North Sydney be approved subject to the conditions of approval. | Yes | 1/11/19 | 7891704 | RMS approved with additional conditions |
| 19-136 | Miller Street, North Sydney | 54 Miller Street | CBD, Wollstone craft, North Shore Electorate | CTMP | THAT the traffic aspects of the Construction Traffic Management Plan prepared by "Jim's Traffic Control" Rev 3, dated 15 October 2019 for Development Application 456/18 at 54 Miller St, North Sydney be approved subject to the conditions of approval. THAT the Work Zones as described in this CTMP be considered under a Work Zone application and a separate TDA at a later stage, once the STA is consulted with by the applicant. | Yes | 25/10/19 | 7928127 | RMS approved with additional conditions |

| No. | Street | Location | Precinct, Ward, Electorate | Issue | Recommendation | Appr | Date | ECM | Comments |
|-----------|----------------------------------|---|---|------------------------|---|--------------|----------|---------|--|
| Australia | n Road Rules Co | mpliance Signs | | | | | | | |
| Nil | | | | | | | | | |
| Traffic F | acilities | | | | | | | | |
| Nil | | | | | | | | | |
| Council I | | Noon the | Domost | Dadastrian | 1 THAT Council roles the existing read | Majori | 11/10/10 | 7007110 | DMC chicated to |
| 19-126 | Bannerman Street, Cremorne | Near the intersection with Murdoch Street | Bennett, Victoria, North Shore Electorate | Pedestrian Crossing | 1. THAT Council raise the existing road level pedestrian crossing over Bannerman Street near to the intersection with Murdoch Street above road level as shown on the attached drawing 2633.8M. | ty suppor | 11/10/19 | 7907119 | RMS objected to location of crossing. Council supports the proposal. RMS and Police given 14 days to appeal from 1/11/19 |

Item 4.2 - Traffic - 22/11/19

NORTH SYDNEY COUNCIL



To the General Manager

Attach: 1. List of Recommendations

SUBJECT: (4.2) Minor Parking Restrictions

AUTHOR: Report of Manager Traffic and Transport Operations, Michaela Kemp

DESCRIPTION/SUBJECT MATTER:

Attached is a list of recommendations made for changes in the parking restrictions.

RECOMMENDATION:

1. THAT the recommendations made for changes in the parking restrictions be adopted.

MINOR PARKING RESTRICTIONS 529th TRAFFIC COMMITTEE - 22 NOVEMBER 2019

| Street/ Location | Precinct, Ward, | Issue/ Request | Investigation | Rec | Signs & Lines Priority | Standard/ Guideline | ECM |
|------------------------------------|-----------------------------------|---|--|--|------------------------------|------------------------|-----------------|
| Broughton Street, Kirribilli | Bradfield/ Milson, Victoria | At its meeting on 8/2/19, the Traffic Committee considered representations on behalf of Woolworths concerning deliveries to Woolworths Metro, Kirribilli, and subsequently it was recommended and adopted at the Council meeting on 25 February 2019: THAT the matter be delegated to the Manager Traffic & Transport Operations to investigate a suitable location for a loading zone between 4am and 7.30am, including consultation with local businesses for a trial period of 6 months (locations suggested at the meeting include in front of the chemist or on the opposite side of Broughton Street). | Following the Traffic Committee and Council meetings, Council's Manager Traffic & Transport Operations received further representations from Woolworths and members of the community suggesting that 4am may be too early due to noise concerns. Council wrote to residents and businesses along Broughton Street on 7 August 2019 concerning a proposal to install a 11.4 metre Loading Zone 6am to 9am Monday to Saturday in front of 11-17 Broughton Street (Terry White Chemmart and Thai Fusion). In selecting the location, Council's Traffic Engineers took into consideration the size of the delivery trucks, proximity to Woolworths and existing parking restrictions. Submissions were invited until 8 September 2019 and the survey was available on Council's Your Say webpage. At the conclusion of the consultation, Council received 11 submissions, including 3 from business owners and 7 from Kirribilli residents and 1 from a resident in Crows Nest. The summary of submissions is provided in Attachment 3. Overall 9 (81.8%) of respondents did not support the proposal. 2 respondents (19.2%), both residents of Broughton Street, supported the proposal. | 1. THAT Council install 18 metres (3 spaces) of Loading Zone 6am-8am Monday to Saturday on Broughton Street in front of 11-17 Broughton Street, Kirribilli for a trial period of 6 months, under delegation to the Manager Traffic & Transport Operations. 2. THAT all submitters be informed of the decision with regard to the Broughton Street loading zone. | 1P | AS2890.5 | 7707868 (MK) |

| 1 | Street/ Presinct Issue/Presuest | | | T (* (* | G. A | G4 7 7/ | EC. | |
|---|---------------------------------|-----------|----------------|---|------|----------|-----------|-----|
| | Street/ | Precinct, | Issue/ Request | Investigation | Rec | Signs & | Standard/ | ECM |
| | Location | Ward, | | | | Lines | Guideline | |
| | | | | | | Priority | | |
| | | | | | | | | |
| | | | | Of the 9 respondents who objected to | | | | |
| | | | | the proposal, four (4) stated impacts on | | | | |
| | | | | parking; four (4) stated impacts during | | | | |
| | | | | peak periods, including weekday | | | | |
| | | | | morning peak and Saturday during | | | | |
| | | | | markets; two (2) respondents stated | | | | |
| | | | | disruption to adjacent businesses and | | | | |
| | | | | one (1) stated noise as their reasons for | | | | |
| | | | | objection. | | | | |
| | | | | Four (4) respondents suggested earlier | | | | |
| | | | | operating times for the loading zone | | | | |
| | | | | including 5am-7am (2) and 6am-8am | | | | |
| | | | | (1). Two (2) respondents suggested the | | | | |
| | | | | loading zone be placed in front of | | | | |
| | | | | Woolworths. | | | | |
| | | | | woolworths. | | | | |
| | | | | Discussion | | | | |
| | | | | It is not possible to install a loading | | | | |
| | | | | zone in front of Woolworths due to | | | | |
| | | | | statutory No Stopping restrictions on | | | | |
| | | | | approach to the pedestrian traffic | | | | |
| | | | | signals. Woolworths has indicated the | | | | |
| | | | | size of trucks servicing the shop are | | | | |
| | | | | 10m long which are too long to use | | | | |
| | | | | access Humphrey Place at the rear of | | | | |
| | | | | the shop. | | | | |
| | | | | There is an existing Loading Zone | | | | |
| | | | | 9.30am-3.30pm Mon-Fri further to the | | | | |
| | | | | north on Broughton Street between the | | | | |
| | | | | signals and Crescent Place, which is | | | | |
| | | | | also No Stopping 6.30am-9.30am and | | | | |
| | | | | 3.30pm-9.30am Mon-Fri. Conversion of | | | | |
| | | | | the AM No Stopping zone to a Loading | | | | |
| | | | | Zone was considered, but may impact | | | | |
| | | | | on traffic flows, particularly when | | | | |
| | | | | vehicles queue to turn right into Ennis | | | | |
| | | | | Road. There are also residential units | | | | |

| | Street/ Location | Precinct, Ward, | Issue/ Request | Investigation | Rec | Signs & Lines Priority | Standard/ Guideline | ECM |
|---|---------------------------------|-----------------------------------|---|--|--|------------------------------|-------------------------------|-----------------|
| | | | | above the shops that may be impacted by noise, similar to those above Flight Centre. | | | | |
| | | | | There are competing interests of businesses and residents in the immediate area affected by the proposal. A suitable compromise may be to change the loading zone hours to 6am-8am as suggested by some of the affected businesses. | | | | |
| | | | | The earlier finish time may avoid coinciding with the Saturday markets which open at 8.30am. | | | | |
| | | | | In addition, the length of the loading zone will need to be increased to 18 metres (3 parking spaces) due to the tail lift at the rear of trucks used for the deliveries. | | | | |
| 2 | Shirley Road, Wollstonecraft | Wollstonecraft, Wollstonecraft | At the Traffic Committee meeting on 6 September 2019 the representative for the Member for North Shore made representations on behalf of users of the Tresillian Family Care Centre requesting parking concessions for up to 3 hours for users of the facility. | unrestricted parking spaces with an average occupancy of 77%. 72 (54%) will be converted to 4 Hour Parking; 27 (20%) will be converted to 2 Hour Parking and 35 (26%) will be retained as unrestricted parking (24 spaces to the north of Cable Street and 11 spaces | 1. THAT the information concerning parking restrictions on Shirley Road be received. | N/A | Resident Parking Policy | 7872403 (MK) |
| | | | | south of Milray Avenue). A small number of off-street parking | | | | |

| Street/ Location | Precinct, Ward, | Issue/ Request | Investigation | Rec | Signs & Lines Priority | Standard/ Guideline | ECM |
|---------------------|--------------------|----------------|--|-----|------------------------------|------------------------|-----|
| | | | spaces are available at the Tresillian Centre and there are 7 on-street 1/4P 7.30am - 9.30am 4.30pm - 6.30pm Mon – Fri parking spaces which were installed for drop-off and pick-up for the Tresillian Child Care Centre. These spaces will remain unrestricted at other times. | | | | |
| | | | 17 of the 4 Hour Parking spaces will be located opposite the Tresillian Centre, and 23 will be located immediately south of the Tresillian Centre on Shirley Road. These restrictions may assist users to park closer to the centre for up to 4 hours, whilst discouraging all day parking by non-residents. | | | | |
| | | | The parking restrictions will be reviewed after 6 months from implementation including any feedback received during that period, in accordance with the adopted recommendation of the Traffic Committee. | | | | |

Table 1 Response to survey question

1) I support the proposed installation of a Loading Zone 6am-9am Monday to Saturday in front of 11-17 Broughton Street (Terry White Chemmart and Thai Fusion)

| Total of 11 17 Broagmon officer (Terry | Response | | | | | | | |
|--|----------|-------|---------|-------|----------------|---------|--|--|
| | No | | Yes | | Total Count | Total % | | |
| Respondent by Locality & Type | Count | % | Count % | | | | | |
| Kirribilli | | | | | | | | |
| Business owner | | | | | | | | |
| Broughton Street | 3 | 100% | | 0% | 3 | 100% | | |
| Resident | | | | | | | | |
| Broughton Street | | 0% | 2 | 100% | 2 | 100% | | |
| Burton Street | 1 | 100% | | 0% | 1 | 100% | | |
| Carabella Street | 3 | 100% | | 0% | 3 | 100% | | |
| Resident , Property owner | | | | | | | | |
| Jeffreys Street* | 1 | 100% | | 0% | 1 | 100% | | |
| Crows Nest | | | | | | | | |
| Resident | | | | | | | | |
| Holtermann Street | 1 | 100% | | 0% | 1 | 100% | | |
| Grand Total | 9 | 81.8% | 2 | 18.2% | 11 | 100.0% | | |

^{*} owns property in Broughton Street

Table 2 Respondents' reason for objection to the proposed loading zone, grouped by theme

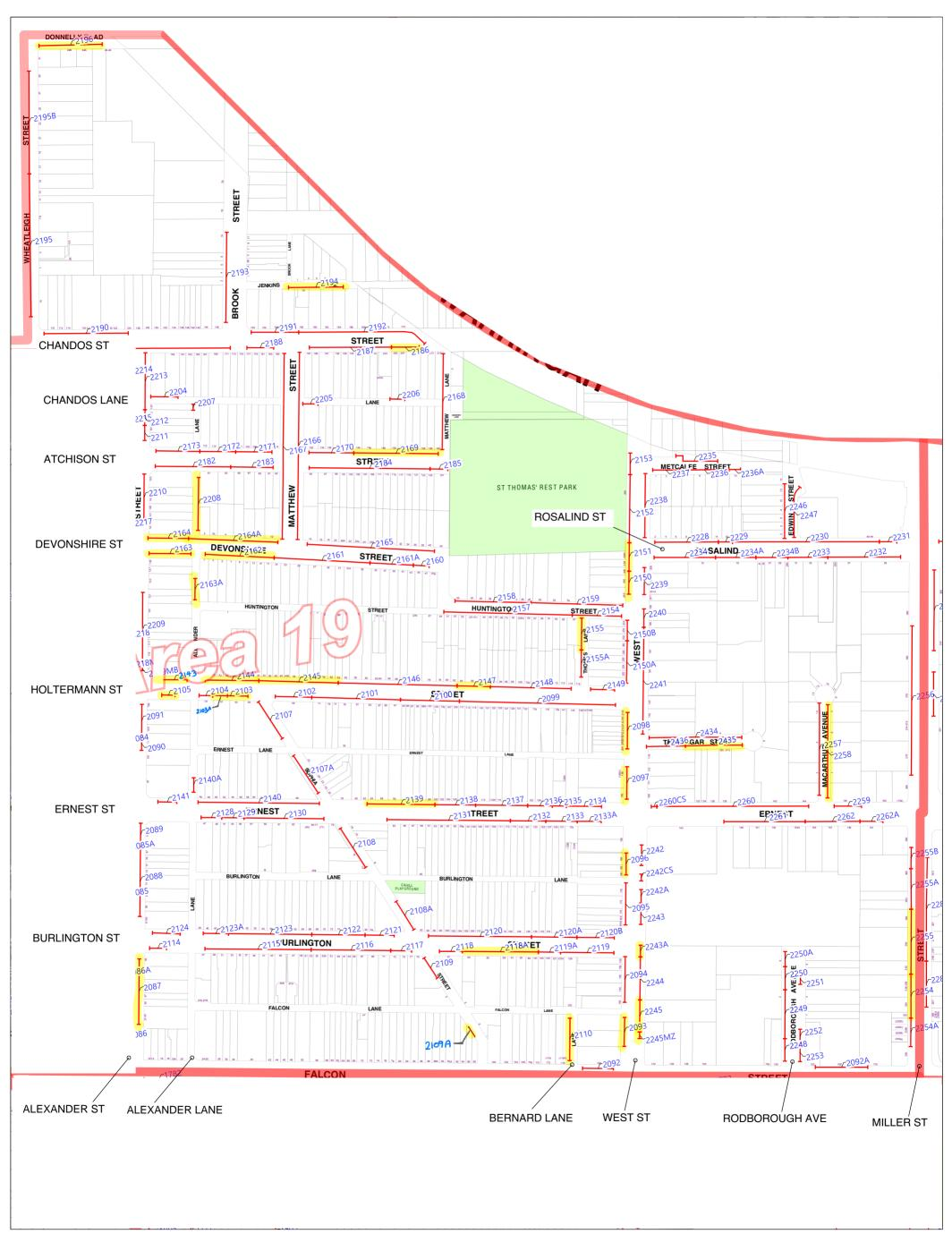
| | | Reaso | n(s) for | objection | 1 |
|---------------------------|-------|--------------------------|-------------------------------------|--|------|
| Respondent | Noise | Disrupt local businesses | Customer & resident parking impacts | Avoid Peak Hour/ Avoid Saturdays/ Consider hours | ıtal |
| Kirribilli | | | | | |
| Business owner | | _ | _ | _ | _ |
| Broughton Street | | 1 | 2 | 2 | 5 |
| Resident | | | | | |
| Burton Street | | | | 1 | 1 |
| Carabella Street | | 1 | 1 | 1 | 3 |
| Resident , Property owner | | | | | |
| Jeffreys Street* | 1 | | | | 1 |
| Crows Nest | | | | | |
| Resident | | | | | |
| Holtermann Street | | | 1 | | 1 |
| Grand Total | 1 | 2 | 4 | 4 | 11 |

^{*} owns property in Broughton Street

Table 3 Respondents' suggestions for change to operating hours or location of proposed loading zone

| | | Suggestion | | | | | | |
|---------------------------|-------------|-------------|------|---------------------------|----------------|--|--|--|
| | Ea | rlier Hou | urs | Loading Zone | | | | |
| Respondent | 5am- 7am | 6am- 8am | Gen. | in front of Woolworths | Grand Total | | | |
| Kirribilli | | | | | | | | |
| Business owner | | | | | | | | |
| Broughton Street | | 1 | 1 | 2 | 4 | | | |
| Resident | | | | | | | | |
| Burton Street | 1 | | | | 1 | | | |
| Carabella Street | 1 | | | | 1 | | | |
| Resident , Property owner | | | | | | | | |
| Jeffreys Street* | | | | | 0 | | | |
| Grand Total | 2 | 1 | 1 | 2 | 6 | | | |

^{*} owns property in Broughton Street





| | | | | ATT | ACHMENT | TO ITEM | 1 - 24/02/ | 2020 | Page 30 |
|---------|---------|------------|------------------|--|--------------|-----------|----------------|--|---|
| Zone ID | Area ID | H.No | Street Name | Current Restriction | Total Spaces | Occupancy | Occupancy % | Recommended Changes | Comments |
| 2207 | 19 | - | Alexander Lane | Unrestricted Parking | 1 | 1 | 100% | Retain Existing Restriction | Overall, 53% of respondents supported the Existing restriction to be retained and 40% of respondents support parking restriction Residents in this section of Street generally supported the existing restricted parking to retained. |
| 2208 | 19 | | Alexander Lane | Unrestricted Parking | 5 | 5 | 100% | convert 5 unrestricted spaces to 2 Hour Parking 8.30am - 6pm Mon - Fri Permit Holders Excepted Area 19 | Overall, 53% of respondents supported the Existing restriction to be retained and 40% of respondents support parking restriction Residents in this section of Street generally supported restricted parking. |
| 2140A | 19 | | Alexander Lane | Loading Zone | 1 | 0 | 0% | Retain Existing Restriction | Loading zones, Taxi Zones, Bus zones, Car Share Spaces, 5 minute parking restrictions and Motor Bike spaces are excluded from this survey and will remain unchanged. |
| 2163A | 19 | 133 (Rear) | Alexander Lane | Private Parking No Stopping Authorised Vehicles Excepted | 4 | | 0% | convert 4 unrestricted spaces to 2 Hour Parking 8.30am - 6pm Mon - Fri Permit Holders Excepted Area 19 | Overall, 53% of respondents supported the Existing restriction to be retained and 40% of respondents support parking restriction Residents in this section of Street generally supported restricted parking. |
| 2088 | 19 | | Alexander Street | 1P Meter Parking 8.30am - 6pm Mon - Fri 8.30am - 12.30pm Sat | 9 | 8 | 89% | Retain Existing Restriction | Overall, 59% of respondents supported the Existing restriction to be retained and 32% of respondents support parking restriction 63% of Alexander Street respondent support existing restriction to be retained |
| 2087 | 19 | 37 | Alexander Street | 1P Meter Parking 9.30am - 3.30pm Mon - Fri 8.3am - 12.3pm Sat No Stopping 6.30am - 9.30am 3.30pm - 6.30pm Mon - Fri | 9 | 8 | 89% | convert 9 x 1 Hour Meter parking spaces to 2 Hour Meter Parking 8.30am - 6pm Mon - Fri Permit Holders Excepted Area 19 | Overall, 59% of respondents supported the Existing restriction to be retained and 32% of respondents support parking restriction 63% of Alexander Street respondent support existing restriction to be retained Respondent in this section of Alexander Street supported a longer restricted parking |
| 2089 | 19 | 83 | Alexander Street | Loading Zone 8.30am - 6pm Mon - Fri | 2 | | 0% | Retain Existing Restriction | Loading zones, Taxi Zones, Bus zones, Car Share Spaces, 5 minute parking restrictions and Motor Bike spaces are excluded from this survey and will remain unchanged. |
| 2090 | 19 | 99 | Alexander Street | Loading Zone 9.30am - 6pm Mon - Fri 8.30am - 12.30pm Sat No Stopping 6.30am - 9.30am Mon - Fri | 2 | | 0% | Retain Existing Restriction | Loading zones, Taxi Zones, Bus zones, Car Share Spaces, 5 minute parking restrictions and Motor Bike spaces are excluded from this survey and will remain unchanged. |
| 2091 | 19 | | Alexander Street | 2P Meter Parking 9.30am - 6pm Mon - Fri 8.30am - 12.30pm Sat No Stopping 6.30am - 9.30am Mon - Fri | 3 | 2 | 67% | Retain Existing Restriction | Overall, 59% of respondents supported the Existing restriction to be retained and 32% of respondents support parking restriction 63% of Alexander Street respondent support existing restriction to be retained |
| 2209 | 19 | 117 | Alexander Street | 2P Meter Parking 8.30am - 6pm Mon - Fri 8.30am - 12.30pm Sat | 10 | 7 | 70% | Retain Existing Restriction | Overall, 59% of respondents supported the Existing restriction to be retained and 32% of respondents support parking restriction 63% of Alexander Street respondent support existing restriction to be retained |

| | | | | ATTA | ACHMENT | TO ITEM | 1 - 24/02/ | 2020 | Page 31 |
|---------|---------|------|------------------|--|--------------|-----------|----------------|---|--|
| Zone ID | Area ID | H.No | Street Name | Current Restriction | Total Spaces | Occupancy | Occupancy % | Recommended Changes | Comments |
| 2209MB | 19 | | Alexander Street | Motorbike Parking | 2 | | 0% | Retain Existing Restriction | Loading zones, Taxi Zones, Bus zones, Car Share Spaces, 5 minute parking restrictions and Motor Bike spaces are excluded from this survey and will remain unchanged. |
| 2169 | 19 | 160 | Atchison Street | Unrestricted Parking | 12 | 12 | 100% | convert 6 unrestricted spaces to 2 Hour Parking 8.30am - 6pm Mon - Fri Permit Holders Excepted Area 19 | Overall, 56% of respondents supported the Existing restriction to be retained and 36% of respondents supported restricted parking Residents in this section of Street generally supported restricted parking. |
| 2170 | 19 | 140 | Atchison Street | 2 Hour Parking 8.30am - 6pm Mon - Fri Permit Holders Excepted Area 19 | 6 | 6 | 100% | Retain Existing Restriction | Overall, 56% of respondents supported the Existing restriction to be retained and 36% of respondents supported restricted parking 61% of respondent in Atchison Street generally supported the existing restriction to retained. |
| 2171 | 19 | 128 | Atchison Street | 1 Hour Parking 8:30am - 6pm Mon - Fri Permit Holders Excepted Area 19 | 6 | 4 | 67% | Retain Existing Restriction | Overall, 56% of respondents supported the Existing restriction to be retained and 36% of respondents supported restricted parking 61% of respondent in Atchison Street generally supported the existing restriction to retained. |
| 2172 | 19 | 118 | Atchison Street | 1 Hour Parking 8.30am - 6pm Mon - Fri Permit Holders Excepted Area 19 | 5 | 4 | 80% | Retain Existing Restriction | Overall, 56% of respondents supported the Existing restriction to be retained and 36% of respondents supported restricted parking 61% of respondent in Atchison Street generally supported the existing restriction to retained. |
| 2173 | 19 | 112 | Atchison Street | Unrestricted Parking | 4 | 4 | 100% | Retain Existing Restriction | Overall, 56% of respondents supported the Existing restriction to be retained and 36% of respondents supported restricted parking 61% of respondent in Atchison Street generally supported the existing restriction to retained. |
| 2182 | 19 | 81 | Atchison Street | Unrestricted Parking | 3 | 3 | 100% | Retain Existing Restriction | Overall, 56% of respondents supported the Existing restriction to be retained and 36% of respondents supported restricted parking 61% of respondent in Atchison Street generally supported the existing restriction to retained. |
| 2183 | 19 | 85 | Atchison Street | 1 Hour Parking 8.30am - 6pm Mon - Fri Permit Holders Excepted Area 19 | 6 | 6 | 100% | Retain Existing Restriction | Overall, 56% of respondents supported the Existing restriction to be retained and 36% of respondents supported restricted parking 61% of respondent in Atchison Street generally supported the existing restriction to retained. |
| 2184 | 19 | 97 | Atchison Street | 2 Hour Parking 8.30am - 6pm Mon - Fri Permit Holders Excepted Area 19 | 15 | 13 | 87% | Retain Existing Restriction | Overall, 56% of respondents supported the Existing restriction to be retained and 36% of respondents supported restricted parking 61% of respondent in Atchison Street generally supported the existing restriction to retained. |
| 2185 | 19 | 127 | Atchison Street | Unrestricted Parking | 1 | 1 | 100% | Retain Existing Restriction | Overall, 56% of respondents supported the Existing restriction to be retained and 36% of respondents supported restricted parking 61% of respondent in Atchison Street generally supported the existing restriction to retained. |

| | | | | ATT | ACHMENT | TO ITEM | 1 - 24/02/ | 2020 | Page 32 |
|---------|---------|------|-------------------|---|--------------|-----------|----------------|---|---|
| Zone ID | Area ID | H.No | Street Name | Current Restriction | Total Spaces | Occupancy | Occupancy % | Recommended Changes | Comments |
| 2110 | 19 | - | Bernard Lane | Unrestricted Parking | 5 | 5 | 100% | convert 6 unrestricted spaces to 4 Hour Parking 8.30am - 6pm Mon - Fri Permit Holders Excepted Area 19 | Overall, 56% of respondents supported the Existing restriction to be retained and 35% of respondent supported restricted parking. Residents adjacent to Bernard Lane generally supported restricted parking (100%) |
| 2193 | 19 | 2 | Brook Street | No Parking 6.30am - 9.30am 3.30pm - 6.30pm Mon - Fri Unrestricted Parking other times | 7 | 4 | 57% | Retain Existing Restriction | Overall, 53% of respondents supported the Existing restriction to be retained and 30% of respondents support the 2hour restriction |
| 2114 | 19 | 27 | Burlington Street | Taxi Zone | 2 | | 0% | Retain Existing Restriction | Loading zones, Taxi Zones, Bus zones, Car Share Spaces, 5 minute parking restrictions and Motor Bike spaces are excluded from this survey and will remain unchanged. |
| 2115 | 19 | 27 | Burlington Street | 2 Hour Parking 8.30am - 8.30pm Mon - Fri 8.30am - 12.30pm Sat Permit Holders Excepted Area 19 | 16 | 16 | 100% | Retain Existing Restriction | Overall, 57% of respondents supported the Existing restriction to be retained 56% of Burlington Street respondent support existing restriction to be retained Residents in this section of Street generally supported restricted parking. |
| 2116 | 19 | 55 | Burlington Street | Unrestricted Parking | 11 | 11 | 100% | Retain Existing Restriction | Overall, 57% of respondents supported the Existing restriction to be retained 56% of Burlington Street respondent support existing restriction to be retained Residents in this section of Street generally supported restricted parking. |
| 2117 | 19 | 75 | Burlington Street | 1 Hour Parking 8.30am - 6pm Mon - Fri Permit Holders Excepted Area 19 | 3 | 3 | 100% | Retain Existing Restriction | Overall, 57% of respondents supported the Existing restriction to be retained 56% of Burlington Street respondent support existing restriction to be retained Residents in this section of Street generally supported restricted parking. |
| 2118 | 19 | 81 | Burlington Street | 1 Hour Parking 8.30am - 6pm Mon - Fri Permit Holders Excepted Area 19 | 3 | 3 | 100% | Retain Existing Restriction | Overall, 57% of respondents supported the Existing restriction to be retained 56% of Burlington Street respondent support existing restriction to be retained Residents in this section of Street generally supported restricted parking. |
| 2119 | 19 | 83 | Burlington Street | Unrestricted Parking | 7 | 7 | 100% | Retain Existing Restriction | Overall, 57% of respondents supported the Existing restriction to be retained 56% of Burlington Street respondent support existing restriction to be retained Residents in this section of Street generally supported restricted parking. |
| 2120 | 19 | 128 | Burlington Street | Unrestricted Parking | 13 | 13 | 100% | Retain Existing Restriction | Overall, 57% of respondents supported the Existing restriction to be retained 56% of Burlington Street respondent support existing restriction to be retained Residents in this section of Street generally supported restricted parking. |
| 2121 | 19 | 86 | Burlington Street | 2 Hour Parking 8.30am - 6pm Mon - Fri Permit Holders Excepted Area 19 | 5 | 5 | 100% | Retain Existing Restriction | Overall, 57% of respondents supported the Existing restriction to be retained 56% of Burlington Street respondent support existing restriction to be retained Residents in this section of Street generally supported restricted |

| | | | | ATT | ACHMENT | TO ITEM | 1 - 24/02/ | 2020 | Page 33 |
|---------|---------|------|-------------------|---|--------------|-----------|----------------|---|---|
| Zone ID | Area ID | H.No | Street Name | Current Restriction | Total Spaces | Occupancy | Occupancy % | Recommended Changes | Comments |
| 2122 | 19 | 80 | Burlington Street | Unrestricted Parking | 7 | 6 | 86% | Retain Existing Restriction | Overall, 57% of respondents supported the Existing restriction to be retained 56% of Burlington Street respondent support existing restriction to be retained Residents in this section of Street generally supported restricted parking. |
| 2123 | 19 | 66 | Burlington Street | 2 Hour Parking 8.30am - 8.30pm Mon - Fri 8.30am - 12.30pm Sat Permit Holders Excepted Area 19 | 12 | 11 | 92% | Retain Existing Restriction | Overall, 57% of respondents supported the Existing restriction to be retained 56% of Burlington Street respondent support existing restriction to be retained Residents in this section of Street generally supported restricted parking. |
| 2124 | 19 | | Burlington Street | 1P Meter Parking 8.30am - 6pm Mon - Fri 8.30am - 12.30pm Sat | 4 | 4 | 100% | Retain Existing Restriction | Overall, 57% of respondents supported the Existing restriction to be retained 56% of Burlington Street respondent support existing restriction to be retained Residents in this section of Street generally supported restricted parking. |
| 2118A | 19 | 83 | Burlington Street | Unrestricted Parking | 8 | 8 | 100% | convert 8 unrestricted spaces to 2 Hour Parking 8.30am - 6pm Mon - Fri Permit Holders Excepted Area 19 | Overall, 57% of respondents supported the Existing restriction to be retained 56% of Burlington Street respondent support existing restriction to be retained Residents in this section of Street generally supported restricted parking. |
| 2119A | 19 | 103 | Burlington Street | 1 Hour Parking 8.30am - 6pm Mon - Fri Permit Holders Excepted Area 19 | 3 | 3 | 100% | Retain Existing Restriction | Overall, 57% of respondents supported the Existing restriction to be retained 56% of Burlington Street respondent support existing restriction to be retained Residents in this section of Street generally supported restricted parking. |
| 2120A | 19 | 140 | Burlington Street | 1 Hour Parking 8.30am - 6pm Mon - Fri Permit Holders Excepted Area 19 | 7 | 6 | 86% | Retain Existing Restriction | Overall, 57% of respondents supported the Existing restriction to be retained 56% of Burlington Street respondent support existing restriction to be retained Residents in this section of Street generally supported restricted parking. |
| 2120B | 19 | 140 | Burlington Street | Unrestricted Parking | 5 | 5 | 100% | Retain Existing Restriction | Overall, 57% of respondents supported the Existing restriction to be retained 56% of Burlington Street respondent support existing restriction to be retained Residents in this section of Street generally supported restricted parking. |
| 2123A | 19 | 46 | Burlington Street | 1 Hour Parking 8.30am - 8.30pm Mon - Fri 8.30am - 12.30pm Sat Permit Holders Excepted Area 19 | 4 | 4 | 100% | Retain Existing Restriction | Overall, 57% of respondents supported the Existing restriction to be retained 56% of Burlington Street respondent support existing restriction to be retained Residents in this section of Street generally supported restricted parking. |
| 2204 | 19 | - | Chandos Lane | Unrestricted Parking | 3 | 3 | 100% | Retain Existing Restriction | Overall, 53% of respondents supported the Existing restriction to be retained 36% of respondents support restricted parking |
| 2205 | 19 | - | Chandos Lane | Unrestricted Parking | 1 | 1 | 100% | Retain Existing Restriction | Overall, 53% of respondents support restricted parking Overall, 53% of respondents supported the Existing restriction to be retained 36% of respondents support restricted parking |
| 2206 | 19 | - | Chandos Lane | Unrestricted Parking | 2 | 2 | 100% | Retain Existing Restriction | Overall, 53% of respondents supported the Existing restriction to be retained 36% of respondents support restricted parking |

| | | | | ATT | ACHMENT | TO ITEM | 1 - 24/02/ | 2020 | Page 34 |
|---------|---------|------|-------------------|--|--------------|-----------|----------------|---|--|
| Zone ID | Area ID | H.No | Street Name | Current Restriction | Total Spaces | Occupancy | Occupancy % | Recommended Changes | Comments |
| 2186 | 19 | 209 | Chandos Street | Unrestricted Parking | 3 | 3 | 100% | convert 3 unrestricted spaces to 2 Hour Parking 8.30am - 6pm Mon - Fri Permit Holders Excepted Area 19 | Overall, 53% of respondents supported the Existing restriction to be retained 58% of Chandos Street respondent support existing restriction to be retained and 45% supported restricted parking Residents in this section of Street generally supported restricted parking |
| 2187 | 19 | 205 | Chandos Street | 2 Hour Parking 8.30am - 6pm Mon - Fri Permit Holders Excepted Area 19 | 11 | 8 | 73% | Retain Existing Restriction | Overall, 53% of respondents supported the Existing restriction to be retained Residents in this section of Street generally supported restricted parking |
| 2188 | 19 | 183 | Chandos Street | Unrestricted Parking | 3 | 3 | 100% | Retain Existing Restriction | Overall, 53% of respondents supported the Existing restriction to be retained Residents in this section of Street generally supported restricted parking |
| 2189 | 19 | 169 | Chandos Street | No Parking 3.30pm - 6.30pm Mon - Fri Unrestricted Parking other times | 9 | 9 | 100% | Retain Existing Restriction | Overall, 53% of respondents supported the Existing restriction to be retained Residents in this section of Street generally supported restricted parking |
| 2191 | 19 | 152 | Chandos Street | 2 Hour Parking 8.30am - 6pm Mon - Fri Permit Holders Excepted Area 19 | 6 | 6 | 100% | Retain Existing Restriction | Overall, 53% of respondents supported the Existing restriction to be retained Residents in this section of Street generally supported restricted parking |
| 2192 | 19 | 158 | Chandos Street | Unrestricted Parking | 16 | 13 | 81% | Retain Existing Restriction | Overall, 53% of respondents supported the Existing restriction to be retained Residents in this section of Street generally supported restricted parking |
| 2160 | 19 | 47 | Devonshire Street | 2 Hour Parking 8.30am - 6pm Mon - Fri Permit Holders Excepted Area 19 | 2 | 2 | 100% | Retain Existing Restriction | Overall, 52% of respondents supported the Existing restriction to be retained 46% of Devonshire Street respondent support existing restriction to be retained |
| 2161 | 19 | 43 | Devonshire Street | 2 Hour Parking 8.30am - 6pm Mon - Fri Permit Holders Excepted Area 19 | 14 | 14 | 100% | Retain Existing Restriction | Overall, 52% of respondents supported the Existing restriction to be retained 46% of Devonshire Street respondent support existing restriction to be retained Residents in this section of Street generally supported restricted parking. |
| 2162 | 19 | 17 | Devonshire Street | 1 Hour Parking 8.30am - 6pm Mon - Fri Permit Holders Excepted Area 19 | 10 | 10 | 100% | convert 10 x 1 Hour spaces to 2 Hour Parking 8.30am - 6pm Mon - Fri Permit Holders Excepted Area 19 | Overal, 52% of respondents supported the Existing restriction to be retained 46% of Devonshire Street respondent support existing restriction to be retained Residents in this section of Street generally supported restricted parking. |
| 2163 | 19 | 1 | Devonshire Street | Unrestricted Parking | 2 | 2 | 100% | convert 2 Unrestricted spaces to 2 Hour Meter Parking 8.30am - 6pm Mon - Fri Permit Holders Excepted Area 19 | Overall, 52% of respondents supported the Existing restriction to be retained 46% of Devonshire Street respondent support existing restriction to be retained Residents in this section of Street generally supported restricted parking. |
| 2164 | 19 | 2 | Devonshire Street | Unrestricted Parking | 4 | 4 | 100% | convert 4 Unrestricted spaces to 2 Hour Meter Parking 8.30am - 6pm Mon - Fri Permit Holders Excepted Area 19 | Overall, 52% of respondents supported the Existing restriction to be retained 46% of Devonshire Street respondent support existing restriction to be retained |

| | | | | ATT | ACHMENT | TO ITEM | 1 - 24/02/ | 2020 | Page 35 |
|---------|---------|------|-------------------|--|--------------|-----------|----------------|---|---|
| Zone ID | Area ID | H.No | Street Name | Current Restriction | Total Spaces | Occupancy | Occupancy % | Recommended Changes | Comments |
| 2165 | 19 | 16 | Devonshire Street | 1 Hour Parking 8.30am - 6pm Mon - Fri Permit Holders Excepted Area 19 | 9 | 6 | 67% | Retain Existing Restriction | Overall, 52% of respondents supported the Existing restriction to be retained 46% of Devonshire Street respondent support existing restriction to be retained Residents in this section of Street generally supported restricted parking. |
| 2161A | 19 | 47 | Devonshire Street | 2 Hour Parking 8.30am - 6pm Mon - Fri Permit Holders Excepted Area 19 | 5 | 5 | 100% | Retain Existing Restriction | Overall, 52% of respondents supported the Existing restriction to be retained 46% of Devonshire Street respondent support existing restriction to be retained |
| 2164A | 19 | | Devonshire Street | 2 Hour Parking 8.30am - 6pm Mon - Fri Permit Holders Excepted Area 19 | 8 | 8 | 100% | convert 8 x 2 Hour spaces to 2 Hour Meter Parking 8.30am - 6pm Mon - Fri Permit Holders Excepted Area 19 | Overall, 52% of respondents supported the Existing restriction to be retained 46% of Devonshire Street respondent support existing restriction to be retained Residents in this section of Street generally supported Metered restricted parking |
| 2196 | 19 | 24 | Donnelly Road | Unrestricted Parking | 7 | 7 | 100% | convert 4 unrestricted spaces in Donnelly Road fronting H.No 31 Wheatleigh St to 2 Hour Parking 8.30am - 6pm Mon - Sat Permit Holders Excepted Area 19 | 34% of respondents support restricted parking. |
| 2246 | 19 | 2 | Edwin Street | 2 Hour Parking 8.30am - 6pm Mon - Fri Permit Holders Excepted Area 19 | 7 | 7 | 100% | Retain Existing Restriction | Overall, 54% of respondents supported the Existing restriction to be retained and 36% of respondents support restricted parking. 50% of Edwin Street respondent support existing restriction to be retained |
| 2247 | 19 | 10 | Edwin Street | Unrestricted Parking | 7 | 7 | 100% | Retain Existing Restriction | Overall, 54% of respondents supported the Existing restriction to be retained and 36% of respondents support restricted parking. 50% of Edwin Street respondent support existing restriction to be retained |
| 2141 | 19 | | Ernest place | Disable Parking | 2 | 2 | 100% | Retain Existing Restriction | |
| 2262A | 19 | 161 | Ernest Street | Bus Zone | 3 | | 0% | Retain Existing Restriction | Loading zones, Taxi Zones, Bus zones, Car Share Spaces, 5 minute parking restrictions and Motor Bike spaces are excluded from this survey and will remain unchanged. |
| 2128 | 19 | 47 | Ernest Street | 2 Hour Parking 8.30am - 6pm Mon - Fri Permit Holders Excepted Area 19 | 3 | 3 | 100% | Retain Existing Restriction | Overall, 57% of respondents supported the Existing restriction to be retained and 36% of respondents support restricted parking. 72% of Ernest Street respondent support existing restriction to be retained and 28% of respondents support restricted parking. |
| 2129 | 19 | 51 | Ernest Street | 2 Hour Parking 8.30am - 6pm Mon - Fri Permit Holders Excepted Area 19 | 3 | 3 | 100% | Retain Existing Restriction | Overall, 57% of respondents supported the Existing restriction to be retained and 36% of respondents support restricted parking. 72% of Ernest Street respondent support existing restriction to be retained and 28% of respondents support restricted parking. |

| | | | | ATT | ACHMENT | TO ITEM | 1 - 24/02/ | 2020 | Page 36 |
|---------|---------|------|---------------|--|--------------|-----------|----------------|-----------------------------|---|
| Zone ID | Area ID | H.No | Street Name | Current Restriction | Total Spaces | Occupancy | Occupancy % | Recommended Changes | Comments |
| 2130 | 19 | 57 | Ernest Street | 2 Hour Parking 8.30am - 6pm Mon - Fri Permit Holders Excepted Area 19 | 12 | 12 | 100% | Retain Existing Restriction | Overall, 57% of respondents supported the Existing restriction to be retained and 36% of respondents support restricted parking. 72% of Ernest Street respondent support existing restriction to be retained and 28% of respondents support restricted parking. |
| 2131 | 19 | 83 | Ernest Street | Unrestricted Parking | 18 | 18 | 100% | Retain Existing Restriction | Overall, 57% of respondents supported the Existing restriction to be retained and 36% of respondents support restricted parking. 72% of Ernest Street respondent support existing restriction to be retained and 28% of respondents support restricted parking. |
| 2132 | 19 | 115 | Ernest Street | 1 Hour Parking 8.30am - 6pm Mon - Fri Permit Holders Excepted Area 19 | 5 | 5 | 100% | Retain Existing Restriction | Overall, 57% of respondents supported the Existing restriction to be retained and 36% of respondents support restricted parking. 72% of Ernest Street respondent support existing restriction to be retained and 28% of respondents support restricted parking. |
| 2133 | 19 | 127 | Ernest Street | 2 Hour Parking 8:30am - 6pm Mon - Fri Permit Holders Excepted Area 19 | 4 | 4 | 100% | Retain Existing Restriction | Overall, 57% of respondents supported the Existing restriction to be retained and 36% of respondents support restricted parking. 72% of Ernest Street respondent support existing restriction to be retained and 28% of respondents support restricted parking. Generally 86% of residents in this sectionn of Ernest St support restrictions and 28% support meters. |
| 2134 | 19 | 128 | Ernest Street | Bus Zone | 2 | | 0% | | Loading zones, Taxi Zones, Bus zones, Car Share Spaces, 5 minute parking restrictions and Motor Bike spaces are excluded from this survey and will remain unchanged. |
| 2135 | 19 | 128 | Ernest Street | Unrestricted Parking | 3 | 3 | 100% | Retain Existing Restriction | Overall, 57% of respondents supported the Existing restriction to be retained and 36% of respondents support restricted parking. 72% of Ernest Street respondent support existing restriction to be retained and 28% of respondents support restricted parking. |
| 2136 | 19 | 124 | Ernest Street | 1 Hour Parking 8.30am - 6pm Mon - Fri Permit Holders Excepted Area 19 | 3 | 3 | 100% | Retain Existing Restriction | Overall, 57% of respondents supported the Existing restriction to be retained and 36% of respondents support restricted parking. 72% of Ernest Street respondent support existing restriction to be retained and 28% of respondents support restricted parking. |
| 2137 | 19 | 118 | Ernest Street | Unrestricted Parking | 7 | 7 | 100% | Retain Existing Restriction | Overall, 57% of respondents supported the Existing restriction to be retained and 36% of respondents support restricted parking. 72% of Ernest Street respondent support existing restriction to be retained and 28% of respondents support restricted parking. |
| 2138 | 19 | 110 | Ernest Street | 1 Hour Parking 8.30am - 6pm Mon - Fri Permit Holders Excepted Area 19 | 6 | 6 | 100% | Retain Existing Restriction | Overall, 57% of respondents supported the Existing restriction to be retained and 36% of respondents support restricted parking. 72% of Ernest Street respondent support existing restriction to be retained and 28% of respondents support restricted parking. |

| | | ATTACHMENT TO ITEM 1 - 24/02/2020 | | | | | | | Page 37 |
|---------|---------|-----------------------------------|---------------|--|--------------|-----------|----------------|---|---|
| Zone ID | Area ID | H.No | Street Name | Current Restriction | Total Spaces | Occupancy | Occupancy % | Recommended Changes | Comments |
| 2139 | 19 | 98 | Ernest Street | Unrestricted Parking | 9 | 9 | 100% | convert 9 unrestricted spaces to 2 Hour Parking 8.30am - 6pm Mon - Fri Permit Holders Excepted Area 19 | Overall, 57% of respondents supported the Existing restriction to be retained and 36% of respondents support restricted parking. 72% of Ernest Street respondent support existing restriction to be retained and 28% of respondents support restricted parking. Generally 86% of residents in this sectionn of Ernest St support restrictions and 28% support meters. |
| 2140 | 19 | 66 | Ernest Street | Unrestricted Parking | 15 | 14 | 93% | Retain Existing Restriction | Overall, 57% of respondents supported the Existing restriction to be retained and 36% of respondents support restricted parking. 72% of Ernest Street respondent support existing restriction to be retained and 28% of respondents support restricted parking. |
| 2259 | 19 | 146 | Ernest Street | No Stopping 6.30am - 9.30am 3.30pm - 6.30pm Mon - Fri Unrestricted Parking other times | 3 | 2 | 67% | Retain Existing Restriction | Overall, 57% of respondents supported the Existing restriction to be retained and 36% of respondents support restricted parking. 72% of Ernest Street respondent support existing restriction to be retained and 28% of respondents support restricted parking. |
| 2260 | 19 | 144 | Ernest Street | Unrestricted Parking | 20 | 20 | 100% | Retain Existing Restriction | Overall, 57% of respondents supported the Existing restriction to be retained and 36% of respondents support restricted parking. 72% of Ernest Street respondent support existing restriction to be retained and 28% of respondents support restricted parking. |
| 2261 | 19 | 149 | Ernest Street | Unrestricted Parking | 11 | 10 | 91% | Retain Existing Restriction | Overall, 57% of respondents supported the Existing restriction to be retained and 36% of respondents support restricted parking. 72% of Ernest Street respondent support existing restriction to be retained and 28% of respondents support restricted parking. |
| 2262 | 19 | 157 | Ernest Street | No Stopping 6.30am - 9.30am 3.30pm - 6.30pm Mon - Fri Unrestricted Parking other times | 6 | 5 | 83% | Retain Existing Restriction | Overall, 57% of respondents supported the Existing restriction to be retained and 36% of respondents support restricted parking. 72% of Ernest Street respondent support existing restriction to be retained and 28% of respondents support restricted parking. |
| 2262A | 19 | 143 | Ernest Street | No Stopping 6.30am - 9.30am 3.30pm - 6.30pm Mon - Fri Unrestricted Parking other times | 4 | 4 | 100% | Retain Existing Restriction | Overall, 57% of respondents supported the Existing restriction to be retained and 36% of respondents support restricted parking. 72% of Ernest Street respondent support existing restriction to be retained and 28% of respondents support restricted parking. |
| 2133A | 19 | 133 | Ernest Street | Bus Zone | 2 | | 0% | Retain Existing Restriction | Loading zones, Taxi Zones, Bus zones, Car Share Spaces, 5 minute parking restrictions and Motor Bike spaces are excluded from this survey and will remain unchanged. |
| 2260CS | 19 | 144 | Ernest Street | Authorised Car Share Vehicles Excepted Area 100 | 1 | | 0% | Retain Existing Restriction | Loading zones, Taxi Zones, Bus zones, Car Share Spaces, 5 minute parking restrictions and Motor Bike spaces are excluded from this survey and will remain unchanged. |
| 2092 | 19 | 124 | Falcon Street | Bus Zone | 4 | | 0% | Retain Existing Restriction | Loading zones, Taxi Zones, Bus zones, Car Share Spaces, 5 minute parking restrictions and Motor Bike spaces are excluded from this survey and will remain unchanged. |

| | | ATTACHMENT TO ITEM 1 - 24/02/2020 | | | | 2020 | Page 38 | | |
|---------|---------|------------------------------------|-------------------|--|--------------|-----------|----------------|---|--|
| Zone ID | Area ID | H.No | Street Name | Current Restriction | Total Spaces | Occupancy | Occupancy % | Recommended Changes | Comments |
| 2092A | 19 | 168 | Falcon Street | Bus Zone 8am - 9am 2.45pm - 3.45pm School Days No parking other times Clearway 6am - 10am 3pm - 7pm Mon - Fri | 7 | | 0% | Retain Existing Restriction | Loading zones, Taxi Zones, Bus zones, Car Share Spaces, 5 minute parking restrictions and Motor Bike spaces are excluded from this survey and will remain unchanged. |
| 2092A | 19 | 168 | Falcon Street | Bus Zone 8am - 9am 2.45pm - 3.45pm School Days No parking other times Clearway 6am - 10am 3pm - 7pm Mon - Fri | 7 | | 0% | Retain Existing Restriction | Loading zones, Taxi Zones, Bus zones, Car Share Spaces, 5 minute parking restrictions and Motor Bike spaces are excluded from this survey and will remain unchanged. |
| 2099 | 19 | 149 | Holtermann Street | 1 Hour Parking 8.30am - 6pm Mon - Fri Permit Holders Excepted Area 19 | 22 | 14 | 64% | Retain Existing Restriction | Overall, 59% of respondents supported the Existing restriction to be retained and 32% of respondents support the parking restriction 35% of Holtermann Street respondent support existing restriction to be retained and 65% of respondents support parking restriction |
| 2100 | 19 | 105 | Holtermann Street | Unrestricted Parking | 5 | 5 | 100% | Retain Existing Restriction | Overall, 59% of respondents supported the Existing restriction to be retained and 32% of respondents support the parking restriction 35% of Holtermann Street respondent support existing restriction to be retained and 65% of respondents support parking restriction |
| 2101 | 19 | 91 | Holtermann Street | 1 Hour Parking 8.30am - 6pm Mon - Fri Permit Holders Excepted Area 19 | 10 | 6 | 60% | Retain Existing Restriction | Overall, 59% of respondents supported the Existing restriction to be retained and 32% of respondents support the parking restriction 35% of Holtermann Street respondent support existing restriction to be retained and 65% of respondents support parking restriction |
| 2102 | 19 | 65 | Holtermann Street | Unrestricted Parking | 4 | 3 | 75% | Retain Existing Restriction | Overall, 59% of respondents supported the Existing restriction to be retained and 32% of respondents support the parking restriction 35% of Holtermann Street respondent support existing restriction to be retained and 65% of respondents support parking restriction |
| 2103 | 19 | 53 | Holtermann Street | 1 Hour Parking 8.30am - 6pm Mon - Fri | 2 | 2 | 100% | convert 2 x 1 Hour spaces to 1 Hour Meter Parking 8.30am - 6pm Mon - Fri | Overall, 59% of respondents supported the Existing restriction to be retained and 32% of respondents support the parking restriction 35% of Holtermann Street respondent support existing restriction to be retained and 65% of respondents support parking restriction 66% of residents and businesses in this section of Holtermann Street support meters. |
| 2103A | 19 | 53 | Holtermann Street | 1 Hour Parking 8.30am - 6pm Mon - Fri Permit Holders Excepted Area 19 | 2 | 2 | 100% | convert 2 x 1 Hour spaces to 1 Hour Meter Parking 8.30am - 6pm Mon - Fri Permit Holders Excepted Area 19 | Overall, 59% of respondents supported the Existing restriction to be retained and 32% of respondents support the parking restriction 35% of Holtermann Street respondent support existing restriction to be retained and 65% of respondents support parking restriction 66% of residents and businesses in this section of Holtermann Street support meters. |
| 2104 | 19 | 49 | Holtermann Street | No Parking 8.30am - 5pm Mon - Sun Wedding and Funeral Vehicles Excepted | 2 | | 0% | Retain Existing Restriction | |

| | | | ATTACHMENT TO ITEM 1 - 24/02/2020 | | | | 2020 | Page 39 | |
|---------|---------|------|-----------------------------------|--|--------------|-----------|----------------|--|--|
| Zone ID | Area ID | H.No | Street Name | Current Restriction | Total Spaces | Occupancy | Occupancy % | Recommended Changes | Comments |
| 2105 | 19 | 49 | Holtermann Street | 1 Hour Parking 8.30am - 6pm Mon - Fri | 2 | 2 | 100% | convert 2 x 1 Hour spaces to 1 Hour Meter Parking 8.30am - 6pm Mon - Fri | Overall, 59% of respondents supported the Existing restriction to be retained and 32% of respondents support the parking restriction 35% of Holtermann Street respondent support existing restriction to be retained and 65% of respondents support parking restriction 66% of residents and businesses in this section of Holtermann Street support meters. |
| 2143 | 19 | 16 | Holtermann Street | 1 Hour Parking 8.30am - 6pm Mon - Fri | 3 | 3 | 100% | convert 2 x 1 Hour spaces to 1 Hour Meter Parking 8.30am - 6pm Mon - Fri | Overall, 59% of respondents supported the Existing restriction to be retained and 32% of respondents support the parking restriction 35% of Holtermann Street respondent support existing restriction to be retained and 65% of respondents support parking restriction 66% of residents and businesses in this section of Holtermann Street support meters. |
| 2144 | 19 | 20 | Holtermann Street | 1 Hour Parking 8.30am - 6pm Mon - Fri Permit Holders Excepted Area 19 | 9 | 9 | 100% | convert 9 1 Hour spaces to 1 Hour Meter Parking 8.30am - 6pm Mon - Fri Permit Holders Excepted Area 19 | Overall, 59% of respondents supported the Existing restriction to be retained and 32% of respondents support the parking restriction 35% of Holtermann Street respondent support existing restriction to be retained and 65% of respondents support parking restriction 66% of residents and businesses in this section of Holtermann Street support meters. |
| 2145 | 19 | 36 | Holtermann Street | Unrestricted Parking | 10 | 9 | 90% | convert 10 unrestricted spaces to 1 Hour Parking 8.30am - 6pm Mon - Fri Permit Holders Excepted Area 19 | Overall, 59% of respondents supported the Existing restriction to be retained and 32% of respondents support the parking restriction 35% of Holtermann Street respondent support existing restriction to be retained and 65% of respondents support parking restriction 27% of residents and businesses in this section of Holtermann Street support meters. |
| 2146 | 19 | 58 | Holtermann Street | 1 Hour Parking 8.30am - 6pm Mon - Fri Permit Holders Excepted Area 19 | 15 | 13 | 87% | Retain Existing Restriction | Overall, 59% of respondents supported the Existing restriction to be retained and 32% of respondents support the parking restriction 35% of Holtermann Street respondent support existing restriction to be retained and 65% of respondents support parking restriction 27% of residents and businesses in this section of Holtermann Street support meters. |
| 2147 | 19 | 84 | Holtermann Street | Unrestricted Parking | 3 | 3 | 100% | convert 3 unrestricted spaces to 1 Hour Parking 8.30am - 6pm Mon - Fri Permit Holders Excepted Area 19 | Overall, 59% of respondents supported the Existing restriction to be retained and 32% of respondents support the parking restriction 35% of Holtermann Street respondent support existing restriction to be retained and 65% of respondents support parking restriction Residents in this section of Holtermann Street generally support parking restrictions. 27% of residents and businesses in this section of Holtermann Street support meters. |
| 2148 | 19 | 92 | Holtermann Street | 1 Hour Parking 8.30am - 6pm Mon - Fri Permit Holders Excepted Area 19 | 12 | 11 | 92% | Retain Existing Restriction | Overall, 59% of respondents supported the Existing restriction to be retained and 32% of respondents support the parking restriction 35% of Holtermann Street respondent support existing restriction to be retained and 65% of respondents support parking restriction 27% of residents and businesses in this section of Holtermann Street support meters. |

| | | | ATTACHMENT TO ITEM 1 - 24/02/2020 | | | | 2020 | Page 40 | |
|---------|---------|------|------------------------------------|--|--------------|-----------|----------------|---|---|
| Zone ID | Area ID | H.No | Street Name | Current Restriction | Total Spaces | Occupancy | Occupancy % | Recommended Changes | Comments |
| 2149 | 19 | 116 | Holtermann Street | Unrestricted Parking | 3 | 3 | 100% | Retain Existing Restriction | Overall, 59% of respondents supported the Existing restriction to be retained and 32% of respondents support the parking restriction 35% of Holtermann Street respondent support existing restriction to be retained and 65% of respondents support parking restriction |
| 2154 | 19 | 67 | Huntington Street | 2 Hour Parking 8:30am - 6pm Mon - Fri Permit Holders Excepted Area 19 | 3 | 2 | 67% | Retain Existing Restriction | Overall, 76% of respondents supported the Existing restriction to be retained 15% of respondents support the 4hour Meter restriction 92% of Huntington Street respondent support existing restriction to be retained |
| 2157 | 19 | 65 | Huntington Street | 2 Hour Parking 8.30am - 6pm Mon - Fri Permit Holders Excepted Area 19 | 16 | 10 | 63% | Retain Existing Restriction | Overall, 76% of respondents supported the Existing restriction to be retained 15% of respondents support the 4hour Meter restriction 92% of Huntington Street respondent support existing restriction to be retained |
| 2158 | 19 | 32 | Huntington Street | 2 Hour Parking 8.30am - 6pm Mon - Fri Permit Holders Excepted Area 19 | 8 | 7 | 88% | Retain Existing Restriction | Overall, 76% of respondents supported the Existing restriction to be retained 15% of respondents support the 4hour Meter restriction 92% of Huntington Street respondent support existing restriction to be retained |
| 2159 | 19 | 32 | Huntington Street | 2 Hour Parking 8.30am - 6pm Mon - Fri Permit Holders Excepted Area 19 | 14 | 10 | 71% | Retain Existing Restriction | Overall, 76% of respondents supported the Existing restriction to be retained 15% of respondents support the 4hour Meter restriction 92% of Huntington Street respondent support existing restriction to be retained |
| 2194 | 19 | 19 | Jenkins Lane | Unrestricted Parking | 4 | 3 | 75% | convert 4 unrestricted spaces to 4 Hour Meter Parking 8.30am - 6pm Mon - Fri Permit Holders Excepted Area 19 | Overall, 55% of respondents supported the Existing restriction to be retained and 35% of respondents support restricted parking 100% of Jenkins Lane respondent support Metered restriction |
| 2257 | 19 | 2 | Macarthur Avenue | 2 Hour Parking 8.30am - 6pm Mon - Fri Permit Holders Excepted Area 19 | 10 | 8 | 80% | Retain Existing Restriction | Overall, 55% of respondents supported the Existing restriction to be retained and 35% of respondents support parking restriction 100% of Huntington Street respondent support existing restriction to be retained |
| 2258 | 19 | 5 | Macarthur Avenue | Unrestricted Parking | 11 | 11 | 100% | convert 5 unrestricted spaces to 2 Hour Parking 8.30am - 6pm Mon - Fri Permit Holders Excepted Area 19 | Overall, 55% of respondents supported the Existing restriction to be retained and 35% of respondents support parking restriction 100% of Macarethur Street respondent support restricted parking |
| 2168 | 19 | - | Matthew Lane | Unrestricted Parking | 8 | 8 | 100% | Retain Existing Restriction | Overall, 54% of respondents supported the Existing restriction to be retained and 37% of respondents support restricted parking 100% of Matthew Lane respondent support existing restriction to be retained |
| 2166 | 19 | - | Matthew Street | Unrestricted Parking | 15 | 14 | 93% | Retain Existing Restriction | Overall, 56% of respondents supported the Existing restriction to be retained and 36% of respondents support restricted parking. Residents adjacent to Matthew St generally supportretain existing (80%) |

| | | | ATTACHMENT TO ITEM 1 - 24/02/2020 | | | | | 2020 | Page 41 |
|---------|---------|------|-----------------------------------|---|--------------|-----------|----------------|-------------------------------|--|
| Zone ID | Area ID | H.No | Street Name | Current Restriction | Total Spaces | Occupancy | Occupancy % | Recommended Changes | Comments |
| 2167 | 19 | - | Matthew Street | Unrestricted Parking | 19 | 19 | 100% | Retain Existing Restriction | Overall, 56% of respondents supported the Existing restriction to be retained and 36% of respondents support restricted parking. Residents adjacent to Matthew St generally supportretain existing (80%) |
| 2235 | 19 | 7 | Metcalfe Street | 2 Hour Parking 8.30am - 6pm Mon - Fri Permit Holders Excepted Area 19 | 8 | 5 | 63% | Retain Existing Restriction | Overall, 57% of respondents supported the Existing restriction to be retained and 34% of respondents support restricted parking No responses were received from resident of Metcalfe Street |
| 2236 | 19 | 13 | Metcalfe Street | 2 Hour Parking 8.30am - 6pm Mon - Fri Permit Holders Excepted Area 19 | 7 | 5 | 71% | Retain Existing Restriction | Overall, 57% of respondents supported the Existing restriction to be retained and 34% of respondents support restricted parking No responses were received from resident of Metcalfe Street |
| 2237 | 19 | 13 | Metcalfe Street | 2 Hour Parking 8.30am - 6pm Mon - Fri Permit Holders Excepted Area 19 | 2 | 2 | 100% | Retain Existing Restriction | Overall, 57% of respondents supported the Existing restriction to be retained and 34% of respondents support restricted parking No responses were received from resident of Metcalfe Street |
| 2236A | 19 | 15 | Metcalfe Street | Unrestricted Parking | 1 | 1 | 100% | Retain Existing Restriction | Overall, 57% of respondents supported the Existing restriction to be retained and 34% of respondents support restricted parking No responses were received from resident of Metcalfe Street |
| 2254 | 19 | 330C | Miller Street | 1 Hour Parking 8.30am - 3pm 7pm - 10pm Mon - Sun, Permit Holders Excepted Area 19 Clearway 3pm - 7pm Mon - Fri | 4 | 3 | 75% | Hour Parking 8.30am - 3pm 7pm | Overall, 55% of respondents supported the Existing restriction to be retained and 34% of respondents support parking restriction 60% of Miller Street respondent support existing restriction to be retained |
| 2255 | 19 | 342 | Miller Street | Clearway 3pm - 7pm Mon - Fri Unrestricted Parking other times | 7 | 5 | 71% | 4 Hour Parking | Overall, 55% of respondents supported the Existing restriction to be retained and 34% of respondents support parking restriction 60% of Miller Street respondent support existing restriction to be retained |
| 2256 | 19 | 370 | Miller Street | Clearway 3pm - 7pm Mon - Fri Unrestricted Parking other times | 14 | 11 | 79% | Retain Existing Restriction | Overall, 55% of respondents supported the Existing restriction to be retained and 34% of respondents support parking restriction 60% of Miller Street respondent support existing restriction to be retained |
| 2254A | 19 | 330A | Miller Street | 1 Hour Parking 8.30am - 3pm Mon - Fri Clearway 3pm - 7pm Mon - Fri | 4 | 3 | 75% | Retain Existing Restriction | Overall, 55% of respondents supported the Existing restriction to be retained and 34% of respondents support parking restriction 60% of Miller Street respondent support existing restriction to be retained |
| 2255A | 19 | 352 | Miller Street | Bus Zone; Clearway 3pm - 7pm | 2 | | 0% | Retain Existing Restriction | Loading zones, Taxi Zones, Bus zones, Car Share Spaces, 5 minute parking restrictions and Motor Bike spaces are excluded from this survey and will remain unchanged. |

| | | | ATTACHMENT TO ITEM 1 - 24/02/2020 | | | | | | Page 42 |
|---------|---------|------|-----------------------------------|---|--------------|-----------|----------------|-----------------------------|--|
| Zone ID | Area ID | H.No | Street Name | Current Restriction | Total Spaces | Occupancy | Occupancy % | Recommended Changes | Comments |
| 2255B | 19 | 354 | Miller Street | No parking 6am - 10am Mon - Fri Clearway 3pm - 7pm Mon - Fri Unrestricted other times | 3 | 2 | 67% | Retain Existing Restriction | Overall, 55% of respondents supported the Existing restriction to be retained and 34% of respondents support parking restriction 60% of Miller Street respondent support existing restriction to be retained |
| 2248 | 19 | 2 | Rodborough Avenue | 2 Hour Parking 8.30am - 6pm Mon - Fri Permit Holders Excepted Area 19 | 3 | 3 | 100% | Retain Existing Restriction | Overall, 57% of respondents supported the Existing restriction to be retained and 32% of respondents support restricted parking 100% of Rodborough Street respondent support existing restriction to be retained |
| 2249 | 19 | 2 | Rodborough Avenue | 2 Hour Parking 8.30am - 10pm Mon - Fri Permit Holders Excepted Area 19 | 8 | 5 | 63% | Retain Existing Restriction | Overall, 57% of respondents supported the Existing restriction to be retained and 32% of respondents support restricted parking 100% of Rodborough Street respondent support existing restriction to be retained |
| 2250 | 19 | 8 | Rodborough Avenue | 2 Hour Parking 8.30am - 6pm Mon - Fri Permit Holders Excepted Area 19 | 9 | 9 | 100% | Retain Existing Restriction | Overall, 57% of respondents supported the Existing restriction to be retained and 32% of respondents support restricted parking 100% of Rodborough Street respondent support existing restriction to be retained |
| 2251 | 19 | 5 | Rodborough Avenue | 2 Hour Parking 8.30am - 10pm Mon - Fri Permit Holders Excepted Area 19 | 2 | 2 | 100% | Retain Existing Restriction | Overall, 57% of respondents supported the Existing restriction to be retained and 32% of respondents support restricted parking 100% of Rodborough Street respondent support existing restriction to be retained |
| 2252 | 19 | 1 | Rodborough Avenue | 2 Hour Parking 8.30am - 6pm Mon - Fri | 3 | 2 | 67% | Retain Existing Restriction | Overall, 57% of respondents supported the Existing restriction to be retained and 32% of respondents support restricted parking 100% of Rodborough Street respondent support existing restriction to be retained |
| 2253 | 19 | 1 | Rodborough Avenue | Loading Zone | 1 | | 0% | Retain Existing Restriction | Loading zones, Taxi Zones, Bus zones, Car Share Spaces, 5 minute parking restrictions and Motor Bike spaces are excluded from this survey and will remain unchanged. |
| 2250A | 19 | 11 | Rodborough Avenue | P5min 7:30am - 9:30am 4pm - 6pm Mon - Fri | 3 | 2 | 67% | Retain Existing Restriction | Loading zones, Taxi Zones, Bus zones, Car Share Spaces, 5 minute parking restrictions and Motor Bike spaces are excluded from this survey and will remain unchanged. |
| 2251A | 19 | 3 | Rodborough Avenue | P5 mins 8:30am - 6pm Mon - Fri | 3 | | 0% | Retain Existing Restriction | Loading zones, Taxi Zones, Bus zones, Car Share Spaces, 5 minute parking restrictions and Motor Bike spaces are excluded from this survey and will remain unchanged. |
| 2228 | 19 | 6 | Rosalind Street | 2 Hour Parking 8.30am - 6pm Mon - Fri Permit Holders Excepted Area 19 | 6 | 6 | 100% | Retain Existing Restriction | Overall, 63% of respondents supported the Existing restriction to be retained and 28% of respondents support parking restriction 92% of Rosalind Street respondent support existing restriction to be retained |
| 2229 | 19 | 6 | Rosalind Street | Unrestricted Parking | 1 | 1 | 100% | Retain Existing Restriction | Overall, 63% of respondents supported the Existing restriction to be retained and 28% of respondents support parking restriction 92% of Rosalind Street respondent support existing restriction to be |
| 2230 | 19 | 18 | Rosalind Street | Unrestricted Parking | 16 | 16 | 100% | Retain Existing Restriction | Overall, 63% of respondents supported the Existing restriction to be retained and 28% of respondents support parking restriction |
| 2231 | 19 | 40 | Rosalind Street | 2 Hour Parking 8.30am - 6pm Mon - Fri | 2 | 2 | 100% | Retain Existing Restriction | Overall, 63% of respondents supported the Existing restriction to be retained and 28% of respondents support parking restriction 92% of Rosalind Street respondent support existing restriction to be retained |

| | | | ATTACHMENT TO ITEM 1 - 24/02/2020 | | | | | | Page 43 |
|---------|---------|-----------|-----------------------------------|--|--------------|-----------|----------------|---------------------------------|--|
| Zone ID | Area ID | H.No | Street Name | Current Restriction | Total Spaces | Occupancy | Occupancy % | Recommended Changes | Comments |
| 2232 | 19 | 37 | Rosalind Street | Unrestricted Parking | 7 | 6 | 86% | Retain Existing Restriction | Overall, 63% of respondents supported the Existing restriction to be retained and 28% of respondents support parking restriction 92% of Rosalind Street respondent support existing restriction to be retained |
| 2233 | 19 | 35 | Rosalind Street | 2 Hour Parking 8.30am - 6pm Mon - Fri Permit Holders Excepted Area 19 | 5 | 5 | 100% | Retain Existing Restriction | Overall, 63% of respondents supported the Existing restriction to be retained and 28% of respondents support parking restriction 92% of Rosalind Street respondent support existing restriction to be retained |
| 2234 | 19 | 29 | Rosalind Street | Unrestricted Parking | 4 | 4 | 100% | Retain Existing Restriction | Overall, 63% of respondents supported the Existing restriction to be retained and 28% of respondents support parking restriction 92% of Rosalind Street respondent support existing restriction to be retained |
| 2234A | 19 | 19 | Rosalind Street | 2 Hour Parking 8.30am - 6pm Mon - Fri Permit Holders Excepted Area 19 | 4 | 3 | 75% | Retain Existing Restriction | Overall, 63% of respondents supported the Existing restriction to be retained and 28% of respondents support parking restriction 92% of Rosalind Street respondent support existing restriction to be retained |
| 2234B | 19 | | Rosalind Street | Unrestricted | 2 | 2 | 100% | Retain Existing Restriction | Overall, 63% of respondents supported the Existing restriction to be retained and 28% of respondents support parking restriction 92% of Rosalind Street respondent support existing restriction to be retained |
| 2107 | 19 | 30 | Sophia Street | Unrestricted Parking | 4 | 4 | 100% | Retain Existing Restriction | Overall, 59% of respondents supported the Existing restriction to be retained and 31% of respondents support parking restriction 100% of Sophia Street respondent support existing restriction to be retained |
| 2108 | 19 | 15 | Sophia Street | Unrestricted Parking | 5 | 5 | 100% | Retain Existing Restriction | Overall, 59% of respondents supported the Existing restriction to be retained and 31% of respondents support parking restriction 100% of Sophia Street respondent support existing restriction to be retained |
| 2109 | 19 | 3 | Sophia Street | 1 Hour Parking 8.30am - 6pm Mon - Fri Permit Holders Excepted Area 19 | 3 | 3 | 100% | Retain Existing Restriction | Overall, 59% of respondents supported the Existing restriction to be retained and 31% of respondents support parking restriction 100% of Sophia Street respondent support existing restriction to be retained |
| 2107A | 19 | | Sophia Street | 1 Hour Parking 8.30am - 6pm Mon - Fri Permit Holders Excepted Area 19 | 4 | 4 | 100% | Retain Existing Restriction | Overall, 59% of respondents supported the Existing restriction to be retained and 31% of respondents support parking restriction 100% of Sophia Street respondent support existing restriction to be retained |
| 2108A | 19 | 92 | Sophia Street | No Parking | 3 | | 0% | Retain Existing Restriction | Overall, 59% of respondents supported the Existing restriction to be retained and 31% of respondents support parking restriction 100% of Sophia Street respondent support existing restriction to be retained |
| 2109A | 19 | 92 Falcon | Sophia Street | No Parking | 1 | 0 | 0% | Convert 1 x No Parking space to | Overall, 45% of respondents support existing restriction to be retained, 38% support restriction and 6% support Loading Zone. Adjacent business had requested for a Loading Zone |

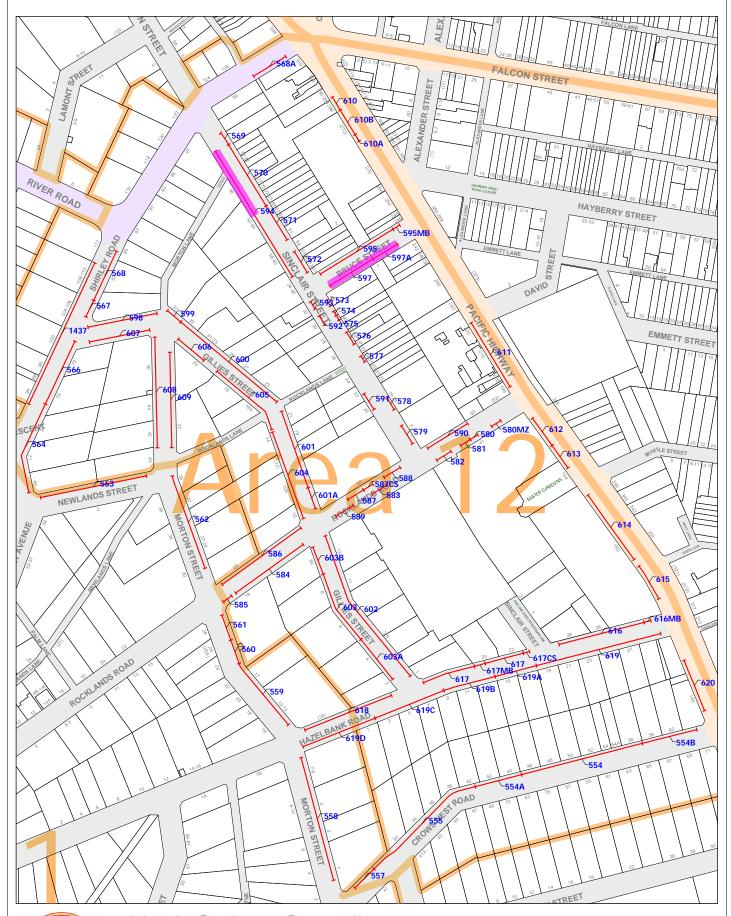
| | | | | ATT. | ACHMENT | TO ITEM | 1 - 24/02/ | 2020 | Page 44 |
|---------|---------|------|------------------|---|--------------|-----------|----------------|---|---|
| Zone ID | Area ID | H.No | Street Name | Current Restriction | Total Spaces | Occupancy | Occupancy % | Recommended Changes | Comments |
| 2155 | 19 | - | Thomas Lane | Unrestricted Parking | 4 | 4 | 100% | convert 4 unrestricted spaces to 1 Hour Parking 8.30am - 6pm Mon - Fri Permit Holders Excepted Area 19 | Overall, 56% of respondents supported the Existing restriction to be retained and 33% of respondents support parking restriction Adjacent residents in West St generaly support restricted parking |
| 2155A | 19 | | Thomas Lane | 1 Hour Parking 8.30am - 6pm Mon - Fri Resident Permit Holders Excepted Area 19 | 3 | 2 | 67% | Retain Existing Restriction | Overall, 56% of respondents supported the Existing restriction to be retained and 33% of respondents support parking restriction Adjacent residents in West St generaly support restricted parking |
| 2434 | 19 | 2 | Trafalgar Street | 2 Hour Parking 8.30am - 6pm Mon - Fri Permit Holders Excepted Area 19 | 10 | 7 | 70% | Retain Existing Restriction | Overall, 55% of respondents supported the Existing restriction to be retained and 34% of respondents support parking restriction |
| 2435 | 19 | 9 | Trafalgar Street | Unrestricted Parking | 5 | 4 | 80% | convert 5 unrestricted spaces to 4 Hour Parking 8.30am - 6pm Mon - Fri Permit Holders Excepted Area 19 | Overall, 55% of respondents supported the Existing restriction to be retained and 34% of respondents support parking restriction Majority of Trafalgar Street respondent support restricted parking in the street |
| 2436 | 19 | 9 | Trafalgar Street | 2 Hour Parking 8.30am - 6pm Mon - Fri Permit Holders Excepted Area 19 | 4 | 2 | 50% | Retain Existing Restriction | Overall, 55% of respondents supported the Existing restriction to be retained and 34% of respondents support parking restriction |
| 2093 | 19 | 152 | West Street | 1/2 Hour Parking 8.30am - 3.30pm Mon - Fri 8.30am - Midday Sat No Stopping 3.30pm - 6pm Mon - Fri | 4 | 1 | 25% | Hour Parking 8.30am - 3.30pm Mon - Fri 8.30am - Midday Sat | Overall, 44% of respondents to Question 2 supported the Existing restriction to be retained and 46% of respondents support parking restriction. 35% of West Street respondents to Question 2 supported the Existing restriction to be retained and 65% of respondents support parking restriction. |
| 2094 | 19 | 154 | West Street | 2 Hour Parking 8:30am - 6pm Mon - Fri Permit Holders Excepted Area 19 | 5 | 4 | 80% | Retain Existing Restriction | Overall, 55% of respondents to Question 1 supported the Existing restriction to be retained and 37% of respondents support parking restriction. 40% of West Street respondents to Question 1 supported the Existing restriction to be retained and 60% of respondents support parking restriction. |
| 2095 | 19 | 166 | West Street | 2 Hour Parking 8.30am - 9pm Mon - Fri Permit Holders Excepted Area 19 | 5 | 5 | 100% | Retain Existing Restriction | Overall, 55% of respondents to Question 1 supported the Existing restriction to be retained and 37% of respondents support parking restriction. 40% of West Street respondents to Question 1 supported the Existing restriction to be retained and 60% of respondents support parking restriction. |
| 2096 | 19 | 182 | West Street | 1 Hour Parking 8.30am - 6pm Mon - Fri Permit Holders Excepted Area 19 | 2 | 1 | 50% | convert 2 x 1 Hour spaces to 2 Hour Parking 8.30am - 6pm Mon - Fri Permit Holders Excepted Area 19 | Overall, 44% of respondents to Question 2 supported the Existing restriction to be retained and 46% of respondents support parking restriction. 35% of West Street respondents to Question 2 supported the Existing restriction to be retained and 65% of respondents support parking restriction. |

| | | | | ATT | 2020 | Page 45 | | | |
|---------|---------|------|-------------|--|--------------|-----------|----------------|---|---|
| Zone ID | Area ID | H.No | Street Name | Current Restriction | Total Spaces | Occupancy | Occupancy % | Recommended Changes | Comments |
| 2097 | 19 | 192 | West Street | 2 Hour Parking 8.30am - 6pm Mon - Fri Permit Holders Excepted Area 19 | 3 | 3 | 100% | convert 3 x 2 Hour spaces to 2 Hour Meter Parking 8.30am - 6pm Mon - Fri Permit Holders Excepted Area 19 | Overall, 55% of respondents to Question 1 supported the Existing restriction to be retained and 37% of respondents support parking restriction. 40% of West Street respondents to Question 1 supported the Existing restriction to be retained and 60% of respondents support parking restriction. Generally residents in tyhis section of West St support meters (66%) |
| 2098 | 19 | 206 | West Street | 2 Hour Parking 8.30am - 9pm Mon - Fri Permit Holders Excepted Area 19 | 5 | 5 | 100% | convert 5 x 2 Hour spaces to 2 Hour Meter Parking 8.30am - 8pm Mon - Sun Permit Holders Excepted Area 19 | Overall, 55% of respondents to Question 1 supported the Existing restriction to be retained and 37% of respondents support parking restriction. 40% of West Street respondents to Question 1 supported the Existing restriction to be retained and 60% of respondents support parking restriction. Generally residents in tyhis section of West St support meters (66%) |
| 2150 | 19 | 224 | West Street | 2 Hour Parking 8.30am - 6pm Mon - Fri Permit Holders Excepted Area 19 | 2 | 2 | 100% | convert 2 x 2 Hour spaces to 4 Hour Meter Parking 8.30am - 6pm Mon - Fri Permit Holders Excepted Area 19 | Overall, 55% of respondents to Question 1 supported the Existing restriction to be retained and 37% of respondents support parking restriction. 40% of West Street respondents to Question 1 supported the Existing restriction to be retained and 60% of respondents support parking restriction. |
| 2151 | 19 | 246 | West Street | 2 Hour Parking 8.30am - 6pm Mon - Fri Permit Holders Excepted Area 19 | 3 | 3 | 100% | convert 2 x 2 Hour spaces to 4 Hour Meter Parking 8.30am - 6pm Mon - Fri Permit Holders Excepted Area 19 | Overall, 55% of respondents to Question 1 supported the Existing restriction to be retained and 37% of respondents support parking restriction. 40% of West Street respondents to Question 1 supported the Existing restriction to be retained and 60% of respondents support parking restriction. |
| 2152 | 19 | 248A | West Street | Unrestricted Parking | 6 | 6 | 100% | Retain Existing Restriction | Overall, 55% of respondents to Question 1 supported the Existing restriction to be retained and 37% of respondents support parking restriction. 40% of West Street respondents to Question 1 supported the Existing restriction to be retained and 60% of respondents support parking restriction. |
| 2153 | 19 | 248A | West Street | 4 Hour Parking 8am.30 to 6.00pm | 3 | 3 | 100% | Retain Existing Restriction | Overall, 55% of respondents to Question 1 supported the Existing restriction to be retained and 37% of respondents support parking restriction. 40% of West Street respondents to Question 1 supported the Existing restriction to be retained and 60% of respondents support parking restriction. |
| 2238 | 19 | 205 | West Street | Unrestricted Parking | 7 | 6 | 86% | Retain Existing Restriction | Overall, 55% of respondents to Question 1 supported the Existing restriction to be retained and 37% of respondents support parking restriction. 40% of West Street respondents to Question 1 supported the Existing restriction to be retained and 60% of respondents support parking restriction. |
| 2239 | 19 | 203 | West Street | 1 Hour Parking 8.30am - 6pm Mon - Fri Permit Holders Excepted Area 19 | 3 | 2 | 67% | Retain Existing Restriction | Overall, 44% of respondents to Question 2 supported the Existing restriction to be retained and 46% of respondents support parking restriction. 35% of West Street respondents to Question 2 supported the Existing restriction to be retained and 65% of respondents support parking restriction. |

| | | | | ATT | 2020 | Page 46 | | | |
|---------|---------|------|-------------|--|--------------|-----------|----------------|---|---|
| Zone ID | Area ID | H.No | Street Name | Current Restriction | Total Spaces | Occupancy | Occupancy % | Recommended Changes | Comments |
| 2240 | 19 | 197 | West Street | 2 Hour Parking 8.30am - 6pm Mon - Fri Permit Holders Excepted Area 19 | 3 | 2 | 67% | Retain Existing Restriction | Overall, 55% of respondents to Question 1 supported the Existing restriction to be retained and 37% of respondents support parking restriction. 40% of West Street respondents to Question 1 supported the Existing restriction to be retained and 60% of respondents support parking restriction. |
| 2241 | 19 | 193 | West Street | 2 Hour Parking 8:30am - 6pm Mon - Fri Permit Holders Excepted Area 19 | 10 | 7 | 70% | Retain Existing Restriction | Overall, 55% of respondents to Question 1 supported the Existing restriction to be retained and 37% of respondents support parking restriction. 40% of West Street respondents to Question 1 supported the Existing restriction to be retained and 60% of respondents support parking restriction. |
| 2242 | 19 | 149 | West Street | Unrestricted Parking | 3 | 3 | 100% | Retain Existing Restriction | Overall, 55% of respondents to Question 1 supported the Existing restriction to be retained and 37% of respondents support parking restriction. 40% of West Street respondents to Question 1 supported the Existing restriction to be retained and 60% of respondents support parking restriction. |
| 2243 | 19 | 149 | West Street | 2 Hour Parking 8.30am - 9pm Mon - Fri Permit Holders Excepted Area 19 | 3 | 3 | 100% | Retain Existing Restriction | Overall, 55% of respondents to Question 1 supported the Existing restriction to be retained and 37% of respondents support parking restriction. 40% of West Street respondents to Question 1 supported the Existing restriction to be retained and 60% of respondents support parking restriction. |
| 2244 | 19 | 149 | West Street | 2 Hour Parking 8.30am - 9pm Mon - Fri Permit Holders Excepted Area 19 | 4 | 3 | 75% | Retain Existing Restriction | Overall, 55% of respondents to Question 1 supported the Existing restriction to be retained and 37% of respondents support parking restriction. 40% of West Street respondents to Question 1 supported the Existing restriction to be retained and 60% of respondents support parking restriction. |
| 2245 | 19 | 139 | West Street | No Stopping 6.30am - 9.30am Mon - Fri 2 Hour Parking 9:30am - 6pm Mon - Fri Permit Holders Excepted Area 19 | 4 | 3 | 75% | RMS will be permanently removing these spaces | Overall, 55% of respondents to Question 1 supported the Existing restriction to be retained and 37% of respondents support parking restriction. 40% of West Street respondents to Question 1 supported the Existing restriction to be retained and 60% of respondents support parking restriction. |
| 2150A | 19 | 224 | West Street | 2 Hour Parking 8.30am - 6pm Mon - Fri Permit Holders Excepted Area 19 | 6 | 6 | 100% | Retain Existing Restriction | Overall, 55% of respondents to Question 1 supported the Existing restriction to be retained and 37% of respondents support parking restriction. 40% of West Street respondents to Question 1 supported the Existing restriction to be retained and 60% of respondents support parking restriction. |
| 2150B | 19 | | West Street | Bus Zone | 1 | | 0% | Retain Existing Restriction | Loading zones, Taxi Zones, Bus zones, Car Share Spaces, 5 minute parking restrictions and Motor Bike spaces are excluded from this survey and will remain unchanged. |

| | | | | ATT | ACHMENT | TO ITEM | 1 - 24/02/ | 2020 | Page 47 |
|---------|---------|------|-------------------|--|--------------|-----------|----------------|---|---|
| Zone ID | Area ID | H.No | Street Name | Current Restriction | Total Spaces | Occupancy | Occupancy % | Recommended Changes | Comments |
| 2242B | 19 | 149 | West Street | Unrestricted Parking | 2 | 2 | 100% | Retain Existing Restriction | Overall, 55% of respondents to Question 1 supported the Existing restriction to be retained and 37% of respondents support parking restriction. 40% of West Street respondents to Question 1 supported the Existing restriction to be retained and 60% of respondents support parking restriction. |
| 2242CS | 19 | 149 | West Street | Authorised Car Share Vehicle Excepted | 1 | | 0% | Retain Existing Restriction | Loading zones, Taxi Zones, Bus zones, Car Share Spaces, 5 minute parking restrictions and Motor Bike spaces are excluded from this survey and will remain unchanged. |
| 2243A | 19 | 149 | West Street | 2 Hour Parking 8.30am - 6pm Mon - Fri Permit Holders Excepted Area 19 | 2 | 2 | 100% | RMS will be permanently removing these spaces | Overall, 55% of respondents to Question 1 supported the Existing restriction to be retained and 37% of respondents support parking restriction. 40% of West Street respondents to Question 1 supported the Existing restriction to be retained and 60% of respondents support parking restriction. |
| 2245MZ | 19 | 139 | West Street | No Stopping Australia POST Vehicle Excepted | 1 | | 0% | RMS will relocate Mail Zone | Loading zones, Taxi Zones, Bus zones, Car Share Spaces, 5 minute parking restrictions and Motor Bike spaces are excluded from this survey and will remain unchanged. |
| 2195 | 19 | 1A | Wheatleigh Street | 2 Hour Parking 8.30am - 6pm Mon - Fri Permit Holders Excepted Area 19 | 12 | 11 | 92% | Retain Existing Restriction | Overall, 65% of respondents supported the Existing restriction to be retained and 23% of respondents support parking restriction. 89% of Wheatleigh Street respondents supported the Existing restriction to be retained and 11% of respondents support parking restriction. |
| 2195B | 19 | 21 | Wheatleigh Street | 2 Hour Parking 8.30am - 6pm Mon - Fri Permit Holders Excepted Area 19 | 11 | 9 | 82% | Retain Existing Restriction | Overall, 65% of respondents supported the Existing restriction to be retained and 23% of respondents support parking restriction. 89% of Wheatleigh Street respondents supported the Existing restriction to be retained and 11% of respondents support parking restriction. |

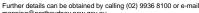
Crows Nest / Wollstonecraft - Area 12





North Sydney Council

Copyright ® North Sydney Council - No part of this map may be reproduced without permission. Commercial decisions should not be made based on information contained in this map without first checking details held by the responsible Government authority.



Further details can be obtained by calling (02) 9936 8100 or e-mail mapping@northsydney.nsw.gov.au.



| Zone ID | Street | Street No. | Weekday Average Occupancy | No. Bays | Current Restrictions | Proposed Restrictions | Comments |
|------------|-----------------|------------|---------------------------------|----------|--|--|--|
| Bruce Str | eet | | 63% | | | | Adjacent residents - 67% support restrictions to expire at 6pm. 67% support Mon-Fri operation. |
| 595 | Bruce Street | 1 | 56% | 9 | 1 Hour Meter Parking 8.30am - 6pm Mon - Fri 8.30am - 12.30pm Sat | Retain | Overall 64% of respondents do not support changes to exisiting parking. Adjacent residents Pacific Hwy & Sinclair - 42% retain existing and 58% support changes. Overall residents - 62% retain exisiting |
| 597 | Bruce Street | 1 | 70% | 10 | 1 Hour Meter Parking 8.30am - 6pm Mon - Fri 8.30am - 12.30pm Sat | 2 Hour Meter Parking 8.30am - 6pm Mon - Fri 8.30am - 12.30pm Sat | Overall 64% of respondents do not support changes to exisiting parking. Residents from Pacific Hwy & Sinclair St - 42% retain existing and 58% support changes. Overall residents - 62% retain exisiting |
| Sinclair S | treet | | 100% | | | | Sinclair Street residents - 67% support restrictions to expire at 6pm, 33% 8pm and 0% 10pm. 67% support Mon-Fri operation, 0% Mon-Sat and 33% Mon-Sun. |
| 569 | Sinclair Street | 77 | 100% | 2 | 2 Hour Parking 8.30am - 6pm Mon - Fri 8.30am - 4pm Sat | Retain | Overall 82% of respondents do not support changes to exisiting parking. Sinclair Street residents - 58% retain existing and 42% support changes (17% support meter parking). Overall residents - 72% retain exisiting |
| 570 | Sinclair Street | 79 | 100% | 8 | Unrestricted Parking | Retain | Overall 78% of respondents do not support changes to exisiting parking. Sinclair Street residents - 33% retain existing, 67% support changes (50% support 2hour parking and 17% support meter parking). Overall residents - 63% retain exisiting |
| 571 | Sinclair Street | 67 | 100% | 5 | 2 Hour Parking 8.30am - 6pm Mon - Fri Permit Holders Excepted Area 12 | Retain | Overall 82% of respondents do not support changes to exisiting parking. Sinclair Street residents - 58% retain existing and 42% support changes (17% support meter parking). Overall residents - 72% retain exisiting |
| 572 | Sinclair Street | 53 | 100% | 3 | 1 Hour Parking 8.30am - 6pm Mon - Fri Permit Holders Excepted Area 12 | Retain | Overall 83% of respondents do not support changes to exisiting parking. Sinclair Street residents - 75% retain existing and 25% support changes (17% support meter parking). Overall residents - 72% retain exisiting |
| 573 | Sinclair Street | 49 | 100% | 2 | 2 Hour Parking 8.30am - 6pm Mon - Fri Permit Holders Excepted Area 12 | Retain | Overall 82% of respondents do not support changes to exisiting parking. Sinclair Street residents - 58% retain existing and 42% support changes (17% support meter parking). Overall residents - 72% retain exisiting |
| 574 | Sinclair Street | 47 | 100% | 1 | 2 Hour Parking 8.30am - 6pm Mon - Fri Permit Holders Excepted Area 12 | Retain | Overall 82% of respondents do not support changes to exisiting parking. Sinclair Street residents - 58% retain existing and 42% support changes (17% support meter parking). Overall residents - 72% retain exisiting |
| 575 | Sinclair Street | 47 | 100% | 1 | 2 Hour Parking 8.30am - 6pm Mon - Fri | Retain | Overall 82% of respondents do not support changes to exisiting parking. Sinclair Street residents - 58% retain existing and 42% support changes (17% support meter parking). Overall residents - 72% retain exisiting |
| 576 | Sinclair Street | 39 | 100% | 3 | 2 Hour Parking 8.30am - 6pm Mon - Fri Permit Holders Excepted Area 12 | Retain | Overall 82% of respondents do not support changes to exisiting parking. Sinclair Street residents - 58% retain existing and 42% support changes (17% support meter parking). Overall residents - 72% retain exisiting |

| Zone ID | Street | Street No. | Weekday Average Occupancy | No. Bays | Current Restrictions | Proposed Restrictions | Comments |
|-------------|-----------------|------------|---------------------------------|----------|---|--|--|
| 577 | Sinclair Street | 33 | 100% | 1 | 2 Hour Parking 8.30am - 10pm Mon - Sat Permit Holders Excepted Area 12 | Retain | Overall 82% of respondents do not support changes to exisiting parking. Sinclair Street residents - 58% retain existing and 42% support changes (17% support meter parking). Overall residents - 72% retain exisiting |
| 578 | Sinclair Street | 23 | 100% | 4 | 2 Hour Parking 8.30am - 6pm Mon - Fri Permit Holders Excepted Area 12 | Retain | Overall 82% of respondents do not support changes to exisiting parking. Sinclair Street residents - 58% retain existing and 42% support changes (17% support meter parking). Overall residents - 72% retain exisiting |
| 579 | Sinclair Street | 7 | 100% | 4 | 2 Hour Parking 8.30am - 6pm Mon - Fri Permit Holders Excepted Area 12 | Retain | Overall 82% of respondents do not support changes to exisiting parking. Sinclair Street residents - 58% retain existing and 42% support changes (17% support meter parking). Overall residents - 72% retain exisiting |
| 591 | Sinclair Street | 20 | 100% | 3 | 2 Hour Parking 8.30am - 6pm Mon - Fri Permit Holders Excepted Area 12 | Retain | Overall 82% of respondents do not support changes to exisiting parking. Sinclair Street residents - 58% retain existing and 42% support changes (17% support meter parking). Overall residents - 72% retain exisiting |
| 592 | Sinclair Street | 30 | 100% | 1 | 2 Hour Parking 8.30am - 6pm Mon - Fri Permit Holders Excepted Area 12 | Retain | Overall 82% of respondents do not support changes to exisiting parking. Sinclair Street residents - 58% retain existing and 42% support changes (17% support meter parking). Overall residents - 72% retain exisiting |
| 593 | Sinclair Street | 32 | 100% | 1 | 2 Hour Parking 8.30am - 6pm Mon - Fri Permit Holders Excepted Area 12 | Retain | Overall 82% of respondents do not support changes to exisiting parking. Sinclair Street residents - 58% retain existing and 42% support changes (17% support meter parking). Overall residents - 72% retain exisiting |
| 594 | Sinclair Street | 42 | 100% | 20 | Unrestricted Parking | Convert 10 of the 20 spaces on the western side starting from the northern end: 2 Hour Parking 8.30am - 6pm Mon - Fri Permit Holders Excepted Area 12 | Overall 78% of respondents do not support changes to exisiting parking. Sinclair Street residents - 33% retain existing, 67% support changes (50% support 2hour parking and 17% support meter parking). Overall residents - 63% retain exisiting |
| Shirley R | oad | | 65% | | | | Shirley Road residents - 85% support restrictions to expire at 6pm, 6% 8pm and 3% 10pm. 91% support Mon-Fri operation, 3% Mon-Sat and 0% Mon-Sun. |
| 564 | Shirley Road | 69 | 100% | 5 | Unrestricted Parking | Retain | Overall 82% of respondents do not support changes to exisiting parking. Shirley Road residents - 88% retain existing and 9% support changes (0% support meter parking). Overall residents - 69% retain exisiting |
| 566 | Shirley Road | 75 | 50% | 8 | 2 Hour Parking 8.30am - 6pm Mon - Fri Permit Holders Excepted | Retain | Overall 88% of respondents do not support changes to exisiting parking. Shirley Road residents - 94% retain existing and 3% support support meter parking. Overall residents - 81% retain exisiting |
| 568 | Shirley Road | 83 | 31% | 8 | 2 Hour Parking 8.30am - 6pm Mon - Fri Permit Holders Excepted Area 12 | Retain | Overall 88% of respondents do not support changes to exisiting parking. Shirley Road residents - 94% retain existing and 3% support support meter parking. Overall residents - 81% retain exisiting |
| 1437 | Shirley Road | 96 | 42% | 13 | 2 Hour Parking 8.30am - 6pm Mon - Fri Permit Holders Excepted Area 12 | Retain | Overall 88% of respondents do not support changes to exisiting parking. Shirley Road residents - 94% retain existing and 3% support support meter parking. Overall residents - 81% retain exisiting |
| 1437A | Shirley Road | 94 | 100% | 1 | Unrestricted Parking | Retain | Overall 82% of respondents do not support changes to exisiting parking. Shirley Road residents - 88% retain existing and 9% support changes (0% support meter parking). Overall residents - 69% retain exisiting |
| Gillies Str | reet | | 86% | | | | Gillies Street residents - 88% support restrictions to expire at 6pm, 6% 8pm, 0% 10pm and 6% Midnight. 94% support Mon-Fri operation, 0% Mon-Sat and 6% Mon-Support Mon- |

Sun.

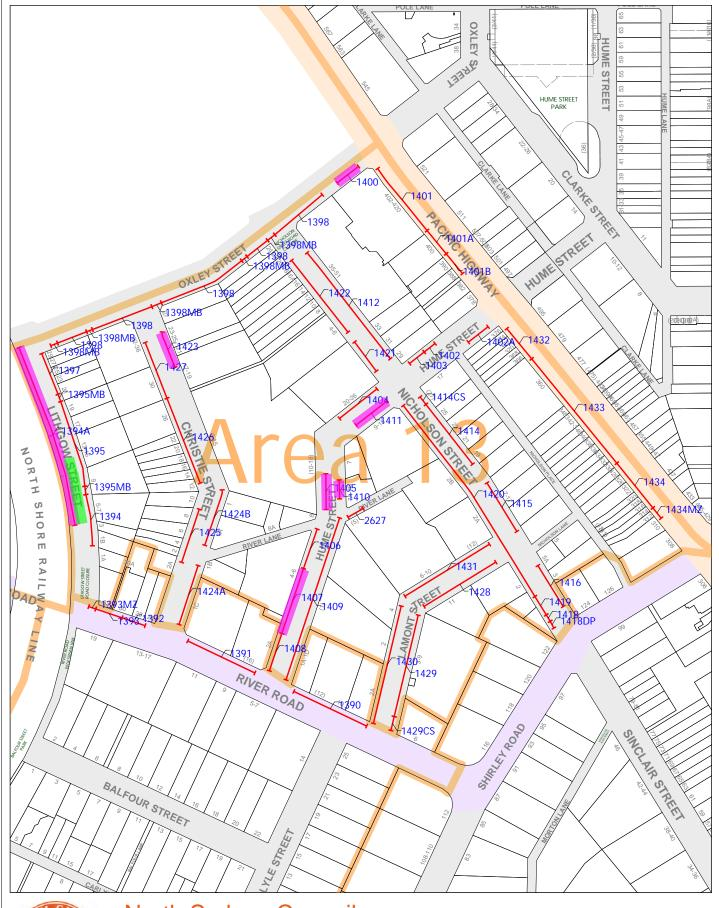
| Zone ID | Street | Street No. | Weekday Average Occupancy | No. Bays | Current Restrictions | Proposed Restrictions | Comments |
|---------|----------------|------------|---------------------------------|----------|---|-----------------------|---|
| 598 | Gillies Street | 37 | 100% | 8 | Unrestricted Parking | Retain | Overall 82% of respondents do not support changes to exisiting parking. Gillies Street residents - 59% retain existing and 35% support changes (6% support meter parking). Overall residents - 70% retain exisiting |
| 599 | Gillies Street | 37 | 50% | 2 | 1 Hour Parking 8.30am - 8.30pm Mon - Fri Permit Holders Excepted Area 12 | Retain | Overall 83% of respondents do not support changes to exisiting parking. Gillies Street residents - 76% retain existing and 18% support meter parking. Overall residents - 75% retain exisiting |
| 600 | Gillies Street | 33 | 88% | 12 | Unrestricted Parking | Retain | Overall 82% of respondents do not support changes to exisiting parking. Gillies Street residents - 59% retain existing and 35% support changes (6% support meter parking). Overall residents - 70% retain exisiting |
| 601 | Gillies Street | 17 | 100% | 9 | Unrestricted Parking | Retain | Overall 82% of respondents do not support changes to exisiting parking. Gillies Street residents - 59% retain existing and 35% support changes (6% support meter parking). Overall residents - 70% retain exisiting |
| 601A | Gillies Street | 15 | 100% | 3 | 2 Hour Parking 8.30am - 6pm Mon - Fri Permit Holders Excepted Area 12 | Retain | Overall 88% of respondents do not support changes to exisiting parking. Gillies Street residents - 88% retain existing and 12% support changes (6% support meter parking). Overall residents - 81% retain exisiting |
| 602 | Gillies Street | 9 | 93% | 22 | 2 Hour Parking 8.30am - 6pm Mon - Fri Permit Holders Excepted Area 12 | Retain | Overall 88% of respondents do not support changes to exisiting parking. Gillies Street residents - 88% retain existing and 12% support changes (6% support meter parking). Overall residents - 81% retain exisiting |
| 603 | Gillies Street | 4 | 96% | | 2 Hour Parking 8.30am - 6pm Mon - Fri Permit Holders Excepted Area 12 | Retain | Overall 88% of respondents do not support changes to exisiting parking. Gillies Street residents - 88% retain existing and 12% support changes (6% support meter parking). Overall residents - 81% retain exisiting |
| 603A | Gillies Street | 2 | 67% | 3 | Unrestricted Parking | Retain | Overall 82% of respondents do not support changes to exisiting parking. Gillies Street residents - 59% retain existing and 35% support changes (6% support meter parking). Overall residents - 70% retain exisiting |
| 603B | Gillies Street | 8A | 100% | 4 | Unrestricted Parking | Retain | Overall 82% of respondents do not support changes to exisiting parking. Gillies Street residents - 59% retain existing and 35% support changes (6% support meter parking). Overall residents - 70% retain exisiting |
| 604 | Gillies Street | 10 | 100% | 1 5 | 2 Hour Parking 8.30am - 6pm Mon - Fri Permit Holders Excepted Area 12 | Retain | Overall 88% of respondents do not support changes to exisiting parking. Gillies Street residents - 88% retain existing and 12% support changes (6% support meter parking). Overall residents - 81% retain exisiting |
| 605 | Gillies Street | 12 | 100% | 13 | 2 Hour Parking 8.30am - 6pm Mon - Fri Permit Holders Excepted Area 12 | Retain | Overall 88% of respondents do not support changes to exisiting parking. Gillies Street residents - 88% retain existing and 12% support changes (6% support meter parking). Overall residents - 81% retain exisiting |

| Zone ID | Street | Street No. | Weekday Average Occupancy | No. Bays | Current Restrictions | Proposed Restrictions | Comments |
|----------|----------------|------------|---------------------------------|----------|---|-----------------------|--|
| 606 | Gillies Street | 20 | 25% | 4 | 1 Hour Parking 8.30am - 8.30pm Mon - Fri Permit Holders Excepted Area 12 | Retain | Overall 83% of respondents do not support changes to exisiting parking. Gillies Street residents - 76% retain existing and 18% support meter parking. Overall residents - 75% retain exisiting |
| 607 | Gillies Street | 20 | 100% | 8 | Unrestricted Parking | Retain | Overall 82% of respondents do not support changes to exisiting parking. Gillies Street residents - 59% retain existing and 35% support changes (6% support meter parking). Overall residents - 70% retain exisiting |
| Morton S | Street | | 91% | | | | Morton Street residents - 79% support restrictions to expire at 6pm, 11% 8pm and 5% 10pm. 84% support Mon-Fri operation, 11% Mon-Sat and 0% Mon-Sun. |
| 608 | Morton Street | 46 | 90% | 10 | Unrestricted Parking | Retain | Overall 84% of respondents do not support changes to exisiting parking. Morton Street residents - 74% retain existing and 21% support changes (5% support meter parking). Overall residents - 75% retain exisiting |
| 609 | Morton Street | 37 | 92% | 12 | Unrestricted Parking | Retain | Overall 84% of respondents do not support changes to exisiting parking. Morton Street residents - 74% retain existing and 21% support changes (5% support meter parking). Overall residents - 75% retain exisiting |
| Hazelban | ık Road | | 86% | | | | Hazelbank Road residents - 100% support restrictions to expire at 6pm, 0% 8pm and 0% 10pm. 100% support Mon-Fri operation, 0% Mon-Sat and 0% Mon-Sun. |
| 616 | Hazelbank Road | 28 | 77% | 11 | 2 Hour Parking 8.30am - 6pm Mon - Fri Permit Holders Excepted Area 12 | Retain | Overall 88% of respondents do not support changes to exisiting parking. Hazelbank Road residents - 100% retain existing and 0% support changes (0% support meter parking). Overall residents - 83% retain exisiting |
| 617 | Hazelbank Road | 22 | 88% | 12 | Unrestricted Parking | Retain | Overall 82% of respondents do not support changes to exisiting parking. Hazelbank Road residents - 88% retain existing and 13% support changes (0% support meter parking). Overall residents - 70% retain exisiting |
| 618 | Hazelbank Road | 3 | 100% | 9 | Unrestricted Parking | Retain | Overall 82% of respondents do not support changes to exisiting parking. Hazelbank Road residents - 88% retain existing and 13% support changes (0% support meter parking). Overall residents - 70% retain exisiting |
| 619 | Hazelbank Road | 31 | 85% | 10 | 2 Hour Parking 8.30am - 6pm Mon - Fri Permit Holders Excepted Area 12 | Retain | Overall 88% of respondents do not support changes to exisiting parking. Hazelbank Road residents - 100% retain existing and 0% support changes (0% support meter parking). Overall residents - 83% retain exisiting |
| 619A | Hazelbank Road | 17 | 88% | 4 | Unrestricted Parking | Retain | Overall 82% of respondents do not support changes to exisiting parking. Hazelbank Road residents - 88% retain existing and 13% support changes (0% support meter parking). Overall residents - 70% retain exisiting |
| 619B | Hazelbank Road | 11A | 75% | 2 | 2 Hour Parking 8.30am - 6pm Mon - Fri Permit Holders Excepted Area 12 | Retain | Overall 88% of respondents do not support changes to exisiting parking. Hazelbank Road residents - 100% retain existing and 0% support changes (0% support meter parking). Overall residents - 83% retain exisiting |

| Zone ID | Street | Street No. | Weekday Average Occupancy | No. Bays | Current Restrictions | Proposed Restrictions | Comments |
|----------|-----------------|------------|---------------------------------|----------|--|-----------------------|---|
| 619C | Hazelbank Road | 9 | 100% | 9 | Unrestricted Parking | Retain | Overall 82% of respondents do not support changes to exisiting parking. Hazelbank Road residents - 88% retain existing and 13% support changes (0% support meter parking). Overall residents - 70% retain exisiting |
| 619D | Hazelbank Road | 1 | 75% | 6 | 2 Hour Parking 8.30am - 6pm Mon - Fri Permit Holders Excepted Area 12 | Retain | Overall 88% of respondents do not support changes to exisiting parking. Hazelbank Road residents - 100% retain existing and 0% support changes (0% support meter parking). Overall residents - 83% retain exisiting |
| Rockland | ls Road | | 93% | | | | Rocklands Road Residents - 78% support restrictions to expire at 6pm, 11% 8pm and 0% 10pm. 67% support Mon-Fri operation, 11% Mon-Sat and 11% Mon-Sun. |
| 580 | Rocklands Road | 41 | 75% | 2 | 1 Hour Meter Parking 8.30am - 6pm Mon - Fri 8.30am - 4pm Sat Permit Holders Excepted Area 12 | Retain | Overall 90% of respondents do not support changes to exisiting parking. Rocklands Road residents - 89% retain existing and 11% support changes. Overall residents - 84% retain exisiting |
| 581 | Rocklands Road | 41 | 88% | 4 | 1 Hour Meter Parking 8.30am - 6pm Mon - Fri 8.30am - 4pm Sat | Retain | Overall 90% of respondents do not support changes to exisiting parking. Rocklands Road residents - 89% retain existing and 11% support changes. Overall residents - 84% retain exisiting |
| 583 | Rocklands Road | 35 | 100% | 3 | 2 Hour Parking 8.30am - 6pm Mon - Fri Permit Holders Excepted Area 12 | Retain | Overall 85% of respondents do not support changes to exisiting parking. Rocklands Road residents - 78% retain existing and 22% support changes (11% support meter parking). Overall residents - 76% retain exisiting |
| 584 | Rocklands Road | 19 | 93% | 7 | 2 Hour Parking 8.30am - 6pm Mon - Fri Permit Holders Excepted Area 12 | Retain | Overall 85% of respondents do not support changes to exisiting parking. Rocklands Road residents - 78% retain existing and 22% support changes (11% support meter parking). Overall residents - 76% retain exisiting |
| 586 | Rocklands Road | 19 | 96% | 12 | 2 Hour Parking 8.30am - 6pm Mon - Fri Permit Holders Excepted Area 12 | Retain | Overall 85% of respondents do not support changes to exisiting parking. Rocklands Road residents - 78% retain existing and 22% support changes (11% support meter parking). Overall residents - 76% retain exisiting |
| 587 | Rocklands Road | 30 | 100% | 1 | Unrestricted Parking | Retain | Overall 81% of respondents do not support changes to exisiting parking. Rocklands Road residents - 78% retain existing and 11% support changes (0% support meter parking). Overall residents - 66% retain exisiting |
| 589 | Rocklands Road | 35 | 100% | 6 | 2 Hour Parking 8.30am - 6pm Mon - Fri Permit Holders Excepted Area 12 | Retain | Overall 85% of respondents do not support changes to exisiting parking. Rocklands Road residents - 78% retain existing and 22% support changes (11% support meter parking). Overall residents - 76% retain exisiting |
| 590 | Rocklands Road | 50 | 92% | 6 | 1 Hour Meter Parking 8.30am - 6pm Mon - Fri 8.30am - 4pm Sat | Retain | Overall 90% of respondents do not support changes to exisiting parking. Rocklands Road residents - 89% retain existing and 11% support changes. Overall residents - 84% retain exisiting |
| Crows Ne | est Road | | 81% | | | | Crows Nest Road Residents - 90% support restrictions to expire at 6pm, 10% 8pm and 0% 10pm. 90% support Mon-Fri operation, 10% Mon-Sat and 0% Mon-Sun. |
| 42 | Crows Nest Road | 43 | 90% | 5 | Unrestricted Parking | Retain | Overall 83% of respondents do not support changes to exisiting parking. Crows Nest Road residents - 70% retain existing and 30% support changes (10% support meter parking). Overall residents - 73% retain exisiting |

| Zone ID | Street | Street No. | Weekday Average Occupancy | No. Bays | Current Restrictions | Proposed Restrictions | Comments |
|---------|-----------------|------------|---------------------------------|----------|--|-----------------------|---|
| 43 | Crows Nest Road | 39A | 100% | 1 2 | 2 Hour Parking 8.30am - 6pm Mon - Fri Permit Holders Excepted Area 12 | Retain | Overall 86% of respondents do not support changes to exisiting parking. Crows Nest Road residents - 80% retain existing and 20% support changes (10% support meter parking). Overall residents - 79% retain exisiting |
| 554 | Crows Nest Road | 48 | 57% | 1 15 | 2 Hour Parking 8.30am - 6pm Mon - Fri Permit Holders Excepted Area 12 | Retain | Overall 86% of respondents do not support changes to exisiting parking. Crows Nest Road residents - 80% retain existing and 20% support changes (10% support meter parking). Overall residents - 79% retain exisiting |
| 555 | Crows Nest Road | 40 | 62% | 1 13 | 2 Hour Parking 8.30am - 6pm Mon - Fri Permit Holders Excepted Area 12 | Retain | Overall 86% of respondents do not support changes to exisiting parking. Crows Nest Road residents - 80% retain existing and 20% support changes (10% support meter parking). Overall residents - 79% retain exisiting |
| 557 | Crows Nest Road | 32 | 100% | 4 | Unrestricted Parking | Retain | Overall 83% of respondents do not support changes to exisiting parking. Crows Nest Road residents - 70% retain existing and 30% support changes (10% support meter parking). Overall residents - 73% retain exisiting |
| 554A | Crows Nest Road | 42 | 100% | 6 | Unrestricted Parking | Retain | Overall 83% of respondents do not support changes to exisiting parking. Crows Nest Road residents - 70% retain existing and 30% support changes (10% support meter parking). Overall residents - 73% retain exisiting |
| 554B | Crows Nest Road | 58 | 58% | 6 | Unrestricted Parking | Retain | Overall 83% of respondents do not support changes to exisiting parking. Crows Nest Road residents - 70% retain existing and 30% support changes (10% support meter parking). Overall residents - 73% retain exisiting |

Crows Nest / Wollstonecraft - Area 13





North Sydney Council

Copyright:

Copyright © North Sydney Council - No part of this map may be reproduced without permission. Commercial decisions should not be made based on information contained in this map without first checking details held by the responsible Government authority.

Further details can be obtained by calling (02) 9936 8100 or e-mail mapping@northsydney.nsw.gov.au.



Proposed changes additional - replacing 9P Meter parking with 2P Meter parking



| Zone ID | Street | Street No. | Weekday Average Occupancy | No. Bays | Current Restrictions | Proposed Restrictions | Comments |
|----------|-----------------|------------|---------------------------------|----------|---|--|--|
| Christie | Street | | 76% | | | | Christie Street residents - 47% support restrictions to expire at 6pm, 27% 8pm and 20% 10pm. 47% support Mon-Fri operation, 20% Mon-Sat and 33% Mon-Sun. |
| 1423 | Christie Street | 25 | 90% | 5 | Unrestricted Parking | 2 Hour Meter Parking 8.30am - 10pm Mon - Fri Permit Holders Excepted Area 13 | Overall 75% of respondents do not support changes to exisiting parking. Christie Street residents - 40% retain existing and 60% support changes (33% support meter parking). Overall residents - 55% retain exisiting. |
| 1424A | Christie Street | 1C | 63% | 4 | 1 Hour Parking 8.30am - 6pm Mon - Fri Permit Holders Excepted Area 13. | Retain | Overall 80% of respondents do not support changes to exisiting parking. Christie Street residents - 53% retain existing and 46% support changes (33% support meter parking). Overall residents - 65% retain exisiting |
| 1424B | Christie Street | 1 | 100% | 5 | Unrestricted Parking | Retain | Overall 75% of respondents do not support changes to exisiting parking. Christie Street residents - 40% retain existing and 60% support changes (33% support meter parking). Overall residents - 55% retain exisiting |
| 1425 | Christie Street | 2 | 50% | 2 | 1 Hour Parking 8:30am - 6pm Mon - Fri Permit Holders Excepted Area 13 | Retain | Overall 80% of respondents do not support changes to exisiting parking. Christie Street residents - 53% retain existing and 46% support changes (33% support meter parking). Overall residents - 65% retain exisiting |
| 1426 | Christie Street | 14 | 75% | 8 | 1 Hour Parking 8.30am - 10pm Mon - Fri Permit Holders Excepted Area 13. | Retain | Overall 80% of respondents do not support changes to exisiting parking. Christie Street residents - 53% retain existing and 46% support changes (33% support meter parking). Overall residents - 65% retain exisiting |
| 1427 | Christie Street | 32 | 92% | 6 | 1 Hour Parking 8.30am - 10pm Mon - Fri Permit Holders Excepted Area 13. | Retain | Overall 80% of respondents do not support changes to exisiting parking. Christie Street residents - 53% retain existing and 46% support changes (33% support meter parking). Overall residents - 65% retain exisiting |
| Hume S | treet | | 61% | | | | Hume Street residents - 67% support restrictions to expire at 6pm, 33% 8pm and 0% 10pm. 83% support Mon-Fri operation, 17% Mon-Sat and 0% Mon-Sun. |
| 1403 | Hume Street | 26 | 100% | 2 | Bus Zone 6am - 10am Mon-Fri & Public Holidays 2 Hour Parking 10am - 6pm Mon - Fri | Retain | Overall 75% of respondents do not support changes to exisiting parking. Hume Street residents - 83% retain existing and 16% support changes (8% support meter parking). Overall residents - 57% retain exisiting |
| 1404 | Hume Street | 26 | 50% | 5 | 1 Hour Parking 8.30am - 10pm Mon - Fri 8:30am - 12:30pm Sat Permit Holders Excepted Area 13 | Retain | Overall 58% of respondents do not support changes to exisiting parking. Hume Street residents - 42% retain existing and 58% support changes (0% support meter parking). Overall residents - 47% retain exisiting |

| Zone ID | Street | Street No. | Weekday Average Occupancy | No. Bays | Current Restrictions | Proposed Restrictions | Comments |
|----------|-------------|--|---------------------------------|----------|---|---|--|
| 1405 | Hume Street | 10 | 13% | | 1 Hour Parking 8.30am - 10pm Mon - Fri Permit Holders Excepted Area 13. | 2 Hour Parking 8.30am - 10pm Mon - Fri Permit Holders Excepted Area 13 | Overall 58% of respondents do not support changes to exisiting parking. Hume Street residents - 42% retain existing and 58% support changes (0% support meter parking). Overall residents - 47% retain exisiting |
| 1406 | Hume Street | 8 | 94% | 4 | Unrestricted Parking | Retain | Overall 76% of respondents do not support changes to exisiting parking. Hume Street residents - 83% retain existing and 17% support changes 0% support meter parking). Overall residents - 60% retain exisiting |
| 1407 | Hume Street | 6 | 36% | / | 1 Hour Parking 8.30am - 10pm Mon - Fri Permit Holders Excepted Area 13. | 2 Hour Parking 8.30am - 10pm Mon - Fri Permit Holders Excepted Area 13 | Overall 58% of respondents do not support changes to exisiting parking. Hume Street residents - 42% retain existing and 58% support changes (0% support meter parking). Overall residents - 47% retain exisiting |
| 1408 | Hume Street | 2A | 100% | 2 | Unrestricted Parking | Retain | Overall 76% of respondents do not support changes to exisiting parking. Hume Street residents - 83% retain existing and 17% support changes 0% support meter parking). Overall residents - 60% retain exisiting |
| 1409 | Hume Street | 1A | 92% | 13 | Unrestricted Parking | Retain | Overall 76% of respondents do not support changes to exisiting parking. Hume Street residents - 83% retain existing and 17% support changes 0% support meter parking). Overall residents - 60% retain exisiting |
| 1410 | Hume Street | 7 | 25% | 7 | 1 Hour Parking 8.30am - 10pm Mon - Fri Permit Holders Excepted Area 13. | 2 Hour Parking 8.30am - 10pm Mon - Fri Permit Holders Excepted Area 13 | Overall 58% of respondents do not support changes to exisiting parking. Hume Street residents - 42% retain existing and 58% support changes (0% support meter parking). Overall residents - 47% retain exisiting |
| 1411 | Hume Street | 9 | 38% | 4 | 1 Hour Parking 8.30am - 10pm Mon - Fri 8.30am - 12.30pm Sat Permit Holders Excepted Area 13 | 2 Hour Parking 8.30am - 10pm Mon - Fri, 8.30am - 12.30pm Sat Permit Holders Excepted Area 13 | Overall 58% of respondents do not support changes to exisiting parking. Hume Street residents - 42% retain existing and 58% support changes (0% support meter parking). Overall residents - 47% retain exisiting |
| River La | ne | | 100% | | | | Hume Street residents - 67% support restrictions to expire at 6pm, 33% 8pm and 0% 10pm. 83% support Mon-Fri operation, 17% Mon-Sat and 0% Mon-Sun. |
| 2627 | River Lane | - | 100% | 1 | Unrestricted Parking | Retain | Overall 81% of respondents do not support changes to exisiting parking. Overall residents - 65% retain exisiting |
| | | <u>. </u> | | • | | | Lamont Street residents - 40% support restrictions to expire at 6pm, 30% 8pm and |

Lamont Street residents - 40% support restrictions to expire at 6pm, 30% 8pm and 30% 10pm. 90% support Mon-Fri operation, 10% Mon-Sut and 0% Mon-Sut.

| Zone ID | Street | Street No. | Weekday Average Occupancy | No. Bays | Current Restrictions | Proposed Restrictions | Comments |
|---------|----------------|------------|---------------------------------|----------|--|-----------------------|--|
| 1428 | Lamont Street | 11 | 100% | / | 1 Hour Parking 8.30am - 10pm Mon - Sun Permit Holders Excepted Area 13. | Retain | Overall 81% of respondents do not support changes to exisiting parking. Lamont Street residents - 90% retain existing and 10% support meter parking. Overall residents - 68% retain exisiting |
| 1429 | Lamont Street | 3 | 100% | 10 | Unrestricted Parking | Retain | Overall 76% of respondents do not support changes to exisiting parking. Lamont Street residents - 90% retain existing and 10% support meter parking. Overall residents - 58% retain exisiting |
| 1430 | Lamont Street | 2A | 96% | 14 | Unrestricted Parking | Retain | Overall 76% of respondents do not support changes to exisiting parking. Lamont Street residents - 90% retain existing and 10% support meter parking. Overall residents - 58% retain exisiting |
| 1431 | Lamont Street | 6 | 92% | 1 12 | 2 Hour Parking 8.30am - 10pm Mon - Sun Permit Holders Excepted Area 13 | Retain | Overall 76% of respondents do not support changes to exisiting parking. Lamont Street residents - 90% retain existing and 10% support meter parking. Overall residents - 60% retain exisiting |
| Lithgow | Street | | 40% | | | | LithgowStreet residents - 29% support restrictions to expire at 6pm, 29% 8pm and 43% 10pm. 14% support Mon-Fri operation, 57% Mon-Sat and 29% Mon-Sun. |
| 1394 | Lithgow Street | 18 | 43% | 7 | 1/2P Meter Parking 8.30am - 6pm Mon - Fri, 1 Hour Meter Parking 6pm - 10pm Mon - Fri & 8.30am - 6pm Sat Permit Holders Excepted Area 13 | Retain | On weekdays replace exisiting - Overall 58% of respondents do not support changes to exisiting parking. Lithgow Street residents - 71% retain existing and 29% support changes. Overall residents - 40% retain exisiting |
| 1395 | Lithgow Street | 19 | 25% | 6 | 1/2P Meter Parking 8.30am - 6pm Mon - Fri, 1 Hour Meter Parking 6pm - 10pm Mon - Fri & 8.30am - 6pm Sat Permit Holders Excepted Area 13 | | On Saturdays replace exisiting 1 hour Meter and unrestricted - Overall 78% of respondents do not support changes to exisiting parking. Lithgow Street residents - 43% retain existing and 57% support changes Overall residents - 62% retain exisiting |
| 1397 | Lithgow Street | 17 | 50% | 4 | 1/2P Meter Parking 8.30am - 6pm Mon - Fri, 1 Hour Meter Parking 6pm - 10pm Mon - Fri & 8.30am - 6pm Sat Permit Holders Excepted Area 13 | | On Sundays replace exisiting unrestricted - Overall 85% of respondents do not support changes to exisiting parking. Lithgow Street residents - 71% retain existing and 29% support changes as supported for Saturday. Overall residents - 73% retain exisiting |

| Zone ID | Street | Street No. | Weekday Average Occupancy | No. Bays | Current Restrictions | Proposed Restrictions | Comments | | |
|----------|--|------------|---------------------------------|----------|--|--|--|--|--|
| 1394A | Lithgow Street | | 43% | 20 | 9P Meter Parking 8.30am - 6pm Mon - Fri, 1 Hour Meter Parking 6pm - 10pm Mon-Fri Permit Holders Excepted Area 13 | Convert 12 of 20 spaces on the western side starting from Oxley Street, to the south: 9P Meter Parking 8.30am - 6pm Mon - Fri 1 Hour Meter Parking 6pm - 10pm Mon-Fri & 8.30am-6pm Sat Permit Holders Excepted Area 13 and Convert 8 of 20 spaces on the western side starting from the cul-de-sac/southern end: 2P Meter Parking 8.30am - 6pm Mon - Fri 1 Hour Meter Parking 6pm - 10pm Mon-Fri & 8.30am-6pm Sat Permit Holders Excepted Area 13 | On Saturdays replace exisiting 1 hour Meter and unrestricted - Overall 78% of respondents do not support changes to exisiting parking. Lithgow Street residents - 43% retain existing and 57% support changes Overall residents - 62% retain exisiting On Sundays replace exisiting unrestricted - Overall 85% of respondents do not support changes to exisiting parking. Lithgow Street residents - 71% retain existing and 29% support changes as supported for Saturday. Overall residents - 73% retain exisiting Replace some existing 9 hour Meter with 2 hour Meter - Overall 70% of respondents do not support changes to existing parking. Lithgow Street residents - 29% retain existing and 71% support proposed changes Overall residents - 52% retain exisiting | | |
| Nicholso | Nicholson Street Nicholson Street residents - 50% support restrictions to expire at 6pm, 30% 8pm and 10% 10pm. 50% support Mon-Fri operation, 30% Mon-Sat and 20% Mon-Support Mon-Fri operation, 30% Mon-Sat and 20% Mon-Support Mon-Sa | | | | | | | | |
| 1412 | Nicholson Street | 35 | 65% | 13 | 1 Hour Parking 8.30am - 10pm Mon - Fri Permit Holders Excepted Area 13 | Retain | Overall 83% of respondents do not support changes to exisiting parking. Nicholson Street residents - 70% retain existing and 30% support meter parking. Overall residents - 70% retain exisiting | | |
| 1414 | Nicholson Street | 27 | 94% | 9 | 1 Hour Parking 8.30am - 10pm Mon - Fri 8.30am - 12.30pm Sat Permit Holders Excepted Area 13 | Retain | Overall 83% of respondents do not support changes to exisiting parking. Nicholson Street residents - 70% retain existing and 30% support meter parking. Overall residents - 70% retain exisiting | | |
| 1415 | Nicholson Street | 17 | 92% | 6 | 2 Hour Meter Parking 8.30am - 6pm Mon - Fri 8.30am - 12.30pm Sat | Retain | Overall 85% of respondents do not support changes to exisiting parking. Nicholson Street residents - 70% retain existing and 30% support meter parking. Overall residents - 73% retain exisiting | | |
| 1416 | Nicholson Street | 3 | 100% | 5 | 1 Hour Parking 8.30am - 10pm Mon - Fri 8.30am - 12.30pm Sat Permit Holders Excepted Area 13 | Retain | Overall 83% of respondents do not support changes to exisiting parking. Nicholson Street residents - 70% retain existing and 30% support meter parking. Overall residents - 70% retain exisiting | | |
| 1419 | Nicholson Street | 2 | 75% | 2 | 1 Hour Parking 10am - 2.30pm 3.30pm - 10pm Mon - Fri 8.30am - 12.30pm Sat Permit Holders Excepted 10 Minute Parking 8.30am - 10am 2.30pm - 3.30pm Mon - Fri | Retain | Overall 83% of respondents do not support changes to exisiting parking. Nicholson Street residents - 70% retain existing and 30% support meter parking. Overall residents - 70% retain exisiting | | |
| 1420 | Nicholson Street | 2 | 88% | 16 | 1 Hour Parking 8.30am - 10pm Mon - Fri 8.30am - 12.30pm Sat Permit Holders Excepted Area 13 | Retain | Overall 83% of respondents do not support changes to exisiting parking. Nicholson Street residents - 70% retain existing and 30% support meter parking. Overall residents - 70% retain exisiting | | |
| 1421 | Nicholson Street | 4 | 90% | | 1 Hour Parking 8.30am - 10pm Mon - Fri Permit Holders Excepted Area 13 | Retain | Overall 83% of respondents do not support changes to exisiting parking. Nicholson Street residents - 70% retain existing and 30% support meter parking. Overall residents - 70% retain exisiting | | |

| Zone ID | Street | Street No. | Weekday Average Occupancy | No. Bays | Current Restrictions | Proposed Restrictions | Comments |
|----------|------------------|------------|---------------------------------|----------|---|--|--|
| 1422 | Nicholson Street | 4 | 75% | 8 | 1 Hour Parking 8.30am - 10pm Mon - Fri Permit Holders Excepted Area 13 | Retain | Overall 83% of respondents do not support changes to exisiting parking. Nicholson Street residents - 70% retain existing and 30% support meter parking. Overall residents - 70% retain exisiting |
| 1418 | Nicholson Street | 2 | 0% | 2 | 10 Minute Parking | Retain | Not surveyed |
| Oxley St | reet | | 70% | | | | Adjacent Christie Street residents - 47% support restrictions to expire at 6pm, 27% 8pm and 20% 10pm. 47% support Mon-Fri operation, 20% Mon-Sat and 33% Mon-Sun. |
| 1398 | Oxley Street | - | 39% | 28 | 1 Hour Meter Parking 8.30am - 10pm Mon - Fri Permit Holders Excepted Area 13 | Retain | Overall 68% of respondents do not support changes to exisiting parking. Oxley Oxley & Christie Street residents - 67% retain existing and 27% support changes Overall residents - 62% retain exisiting |
| 1400 | Oxley Street | - | 100% | 4 | 2 Hour Meter Parking 8.30am - 6pm Mon - Fri Permit Holders Excepted Area 13 | 1 Hour Meter Parking 8.30am - 10pm Mon - Fri Permit Holders Excepted Area 13 | Overall 77% of respondents do not support changes to exisiting parking. Oxley & Christie Street residents - 27% retain existing and 73% support changes Overall residents - 63% retain exisiting |